



Print ISSN - 2395-1990 Online ISSN : 2394-4099



Available Online at : www.ijsrset.com doi : https://doi.org/10.32628/IJSRSET



Synthesis, Spectral analysis, Biochemical and Chelating properties of m amino salicylic acid Derivative

J. G. Gurjar

Chemistry Department, C. U. Shah Science College, Ahmadabad, Gujarat, India

ARTICLEINFO	ABSTRACT			
Article History:	In the amount investigation fourthesis, and the lowing and Discharging			
Accepted: 25 Nov 2023	In the present investigation Synthesis, spectral analysis and Biochemical studies on some newly derivative of m – Amino Salicylic acid. A newly			
Published: 04 Dec 2023	ester derivative was synthesized by reflux method. The resulting crude			
Publication Issue	precipitates were recrystallized from the organic solvent. The derivative			
Volume 10, Issue 6	was Characterized using Elemental Analysis, Infrared spectra, Proton and			
November-December-2023	13C NMR spectroscopic. This compound has been screened for their biochemical activities.			
Page Number	biochemical activities.			
368-373	Keywords: Synthesis, Spectral analysis, biochemical and 5 -ASA derivative.			

I. INTRODUCTION

m-amino salicylic acid is also known as 5 -Amino salicylic acid or mesalamine or mesalamine, is an antiinflammatory drug used to treat inflammation of the digestive treat Ulcerative colitis [1]and mild - to moderate Crohn's disease [2]. It is also recommended therapy for the induction and maintenance of remission of ulcerative colitis (UC) [3-4]. The drug acts topically at the colonic mucosa to reduce mucosal inflammation [5] yet because the active drug is rapidly absorbed in the stomach and small intestine [6] a number of oral formulations have been developed to deliver m-ASA to the colon [5,7]. The most common side effects of m-ASA are headache and flatulence. Hair loss and itching also may occur. Infrequent side effects include increased hearth rate, Pancreatitis, back pain, fatigue, tremor, and ear pain and blood disorders.

The most important bimolecular, now a day with drastically different properties is required for various applications. Chelates of biologically important molecules are also being investigated for various requirements of human life. Organic molecules with donor atoms like N, O etc. are very good examples that can form coordination compounds. They show important biological and chemical properties. The derivatives of m – Amino salicylic acid is used of medicinal purpose. Practically only few scientists have made attempt to study with m – Amino salicylic acid derivatives or biochemical formation and catalytic behavior of m –Amino salicylic acid derivatives.

Looking to the literature survey carried out as well as the significance of the m – Amino salicylic acid derivatives as well as its coordination compounds, it is quite likely to give modified and improvised

Copyright © 2023 The Author(s): This is an open-access article distributed under the terms of the Creative Commons Attribution **4.0 International License (CC BY-NC 4.0)** which permits unrestricted use, distribution, and reproduction in any medium for non-commercial use provided the original author and source are credited.



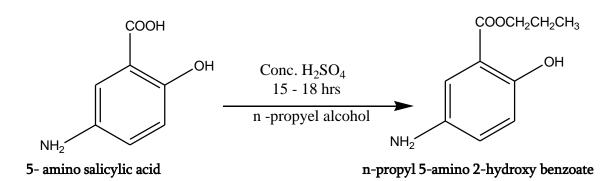
biochemical. Prompted by the above biological properties of m – Amino salicylic acid, it was contemplated to synthesize a novel series of m – Amino salicylic acid derivatives. Antibacterial and antifungal activities of the newly synthesized compounds are discussed in this paper.

II. EXPERIMENTAL

All chemicals used were of A.R. grade and used as such without further purification except for ethanol. 5 - Amino salicylic acid was obtained from S-d fine chemical company (Properties: White to pink crystals, dec ~ 280°, Slightly soluble in cold water, more soluble in hot water.

DIFFERENTIAL EQUATIONS OF SECOND ORDER Synthesis of n- propyl 5 -amino-2 hydroxy benzoate

Melting points were determined in open capillary tubes and are uncorrected. IR spectra (4000 – 400 cm⁻¹) were recorded on Shimadzu Perkin – Elmer 8201 FT-IR with KBr pellets. The electronic spectra were recorded on Shimadzu- 1800 PTE Ltd. Japan. The ¹H-NMR spectra and ¹³CMR spectra were recorded on BRUKER AVANCE II 400 MHz Spectrometer. Chemical shift values are reported as values in ppm relative to TMS ($\delta = 0$) as internal standard in CDCl₃ solvent. Elemental analyses were performed on Vario MICRO C, H, N, S Elemental Analyzer system. Thermogravimetric analysis was carried out under atmospheric condition with heating rate 50 – 1000 @ 10°C min⁻¹ on Mettler Toledo.



A solution of 5-amino salicylic acid (10gm, 65.3 mmol) and concentrated sulfuric acid in n-propyl alcohol was heated under reflux for 15 - 18 hrs. in water bath. After addition of sodium bicarbonate (until the evolution of carbon dioxide). The reaction mixture was filtered. The filtrate was poured into water and extracted with solvent. The combine organic layer was dried over magnesium sulphate and the solvent was removed [8-10].

SPECTRAL ANALYSIS:

5 – Amino Salicylic acid

¹H-NMR: $\delta = 8.585 (1H, -COOH), \delta = 8.077 (1H, -OH), \delta = 2.412 (2H, -NH₂) Primary amine), \delta = 6.431 - 7.531 (6H, Aromatic).$ IR Spectra: (KBr) 3100 (N-H), 3160 (O-H), 2850 (C-H),1650 (C=O), 1370 - 1600 (C=C & C-N) $¹³C-NMR: (Solvent CDCl₃) <math>\delta = 176.05(-COOH), \delta = 112.10 - 138.27$ (Aromatic – C), and $\delta = 170.01 (-C=O)$ n-propyl m-amino salicylic acid

369

¹H-NMR: δ = 10.315 (1H, -OH), δ = 3.336-3.31 (2H, -NH₂, Primary amine), δ = 6.820 – 7.279 (6H, Aromatic), δ = 4.277- 4.309(2H, CH₂), δ = 1.764 -1.851(Multiple 2H, CH₂), δ = 1.024-1.061(3H, CH₃). **IR Spectra:** (KBr) 3360 (N-H), 3230 (O-H), 2890-2930 (C-H), 1870 (C=O), 1295(C-O), 1690 (C=C & C-N) and 725-720 (C-C-C). ¹³C-NMR: (Solvent DMSO) δ = 10.49 (-CH₃), δ = 21.97 (– CH₂), δ = 66.81 (-CH₂), δ = 112.45-154.87(Aromatic – C), δ = 170.06(-C=O)

ANALYTICAL DATA AND PHYSICAL PARAMETERS

Name of Compounds: m -amino salicylic acid and n- propyl m- amino salicylic acid

Molecular formula:		C7H7NO3	and	C10H13N	O3
Color:		Light pink	and	reddish black	
Molecular weight:		153 gm	and	195 gm	
Elemental analysis:	found	calculated	and	found	calculated
%C		54.90		60.50	61.53
%H		4.61		6.17	6.72
%N		9.15		6.98	7.17
Melting point:		151 a	nd		

BIOCHEMICAL PROPERTIES

n-propyl m-amino salicylic acid compound was screened for their antimicrobial and antifungal activity by Agar diffusion method [11]. n-propyl m-amino salicylic acid synthesized compound was evaluated for antimicrobial activity by E. coli, S. aureus, B. subtilis and S. typhi by measuring the zone of inhibition in mm. The activities were performed at a conc. of 50 μ g / ml. Streptomycin sulphate (20 μ g / ml.) was used as a standard drug for antimicrobial and antifungal activity respectively. Alcohol was used as solvent control for antimicrobial activity.

For the biochemical activity the n-propyl m-amino salicylic acid compound show antibacterial activity and show maximum inhibitory activity against S. aureus. Results of sensitivity against B. subtilis is lower. Again, the inhibitory activity good against E. coli where slightly poor sensitive against Typhi. The assay of bacterial sensitivity was conducted under standard conditions of antibacterial assay technique (Methods in microbiology, A/P, 1978). The results were averaged from the duplicate plates of the concerned set of experiment.

Table – 1. Antimicrobial activity data

Compounds	Diameter of zone of inhibition in (mm)				
	Escherichia	Staphylococcus	Bacillus	Salmonella	
	Coli	Aureus	Subtilis	Typhi	
n-PROPYL m-AMINO	20	22	16	18	
SALICYLIC ACID					
Streptomycin sulphate	11	11	11	11	
(std. drug)					

III.RESULT AND DISCUSSION

A newly synthesized derivative of m – amino salicylic was reported in this paper. The target compound was synthesized by reflux method in water bath at room temperature. The structure of the newly synthesized derivative has been elucidated on the basis of Elemental, 1H-NMR, ¹³C-NMR, IR Spectra and biochemical activities. See spectral analysis.

IV. ACKNOWLEDGEMENT

The author is grateful to the principal, C. U. Shah Science College, Ahmadabad for laboratory facilities. Our thanks are also due to great financial support of U.G.C. for minor research project. The author also thankful to Ex. Vice chancellor, Dr. J. J. Vora, Hemchandracharya North Gujarat University, Patan for critical valuable suggestion from time to time. I also thankful to CIMF Hemchandracharya North Gujarat university Patan, M.S. University Baroda and M.G. Science institute for antimicrobial analysis.

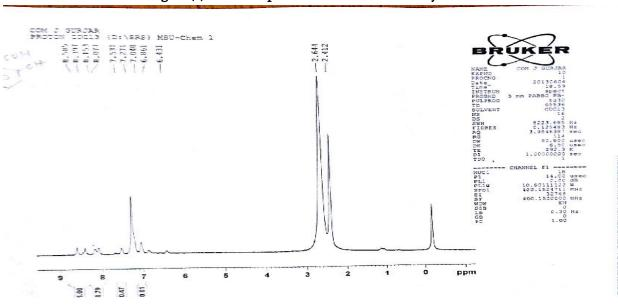


Fig: 1 (a) ¹HNMR Spectrum of m – amino salicylic acid

fig: 1(b) ¹HNMR spectrum of n-propyl m-amino 2-hydroxy benzoate



J. G. Gurjar Int J Sci Res Sci & Technol. November-December-2023, 10 (6) : 368-373

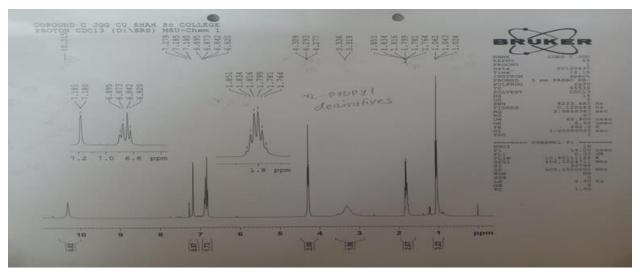
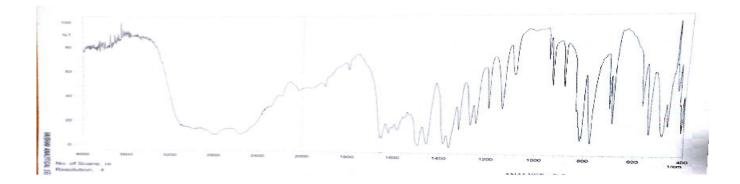
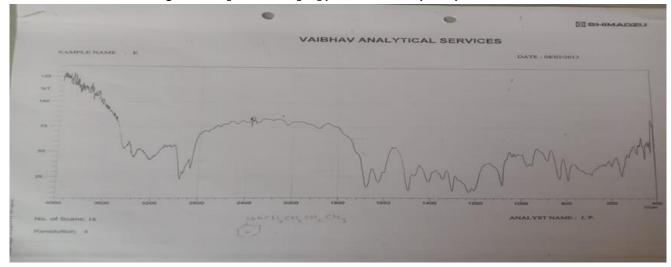


fig: 2 (a) IR Spectra of m – amino salicylic acid



Generated by CamScanner from intsig.com



372

fig:2(b) IR spectra of n-propyl m-amino 2-hydroxy benzoate

V. REFERENCES

- Kruis W., Schreiber I., Theuer, Schutz., Howaldt., Krakamp., Hamling et al., http://en.wikipedia.org/wiki/mesalazine.
- [2]. Sandborn W J., Feagan B G., Liechtenstein G R., htpp://www.interscience.wiley.com/legibin/fullt ex. 2009-12-20
- [3]. Kombucha A, Sachar D.B., www.medscape.com/viewarticle/711314
- [4]. Travis SPL, Strange FF., Journal of Chron's and Colitis: (2008) www.medscape.com/viewarticle/711314
- [5]. Qureshi A.T., Cohen R.D., Mesalamine delivery system, Adv Drug Deliv. Rev, 57, 281,302, (2005) www.medscape.com/viewarticle/711314
- [6]. Myers B, Evans D.N., Rhodes J., et al. www.medscape.com/viewarticle/711314
- [7]. Cohea R.D., Aliment pharmacology Therapy (2006), 24:4657, (2010).
- [8]. Merck Index 14 th Edition Page 80
- [9]. Vogel A. I., "Textbook of Practical Organic Chemistry" The ELBS & Longmans Green and Co., Ltd. London, Page 840-842, 4th Edition (1979).
- [10]. Knoller H. J; Bauermeister M; J. Indian Chem. Soc. 71, 345 (1994).
- [11]. Cruichshank R., Duguid J.P., Marmion B.P., Swan H.A., The Practice of Medical Microbiology, Vol, 12th edition, Churchill Livingstone, London, page – 190, (1975).

Cite this article as :

J. G. Gurjar , "Synthesis, Spectral analysis, Biochemical and Chelating properties of m -amino salicylic acid Derivative", International Journal of Scientific Research in Science, Engineering and Technology (IJSRSET), Online ISSN : 2394-4099, Print ISSN : 2395-1990, Volume 10 Issue 6, pp. 368-373, November-December 2023.

Journal URL : https://ijsrset.com/IJSRSET2310549