

Efficient Surveillance in Wireless Sensor Networks Using Sink Mobility

Revathy. M, Sai Prashanthi. S, Shanthini. SP, Arthi. B

Department of Information Technology, Easwari Engineering College, Ramapuram, Chennai, Tamil Nadu, India

ABSTRACT

The WSN helps in easy monitoring and controlling in the areas of surveillance. With the environment becoming more and smarter, it is essential to maintain the overall lifetime of the network. The sink that serves as the center spot is equipped with enormous energy. When these sinks are more in number and not stationary, it increases the overall performance thereby preventing much of the mote and data failure. In this paper, energy aware mechanism is proposed to reposition the sinks in optimum number of steps. Thus the congestion can be routed away effectively. This approach is found to be better than it's contemporary.

Keywords: Wireless Sensor Networks, Sinks, Surveillance, Network lifetime

I. INTRODUCTION

A Wireless Sensor Network (WSN) is a wireless network consists of spatially distributed autonomous devices using sensors to monitor physical or environmental conditions. It incorporates a gateway that provides wireless connectivity back to the wired world and distributed nodes. These networks are collections of small devices, known as motes, with limited computational power i.e, 1-100th of the computing power of a PDA.

Sensor networks inter-network with an IP core network via a number of gateways. A gateway routes user queries to appropriate nodes in a sensor network and at times aggregate and summarize to users who have requested it or are expected to utilize the information. A sensor network performs a set of high-level information processing tasks such as detection, tracking, or classification. Measures of performance for these tasks are well defined, including detection of false alarms or misses, classification errors, and track quality.

Sensor networks provide a bridge between the real physical and virtual worlds. Each device monitors some aspects of its environment, and communicates its observations through other devices to a destination where data from the network is gathered and processed. Some special components in routing based networks are routers, designed to compute, calculate and distribute the routing tables.

The radio frequencies are used for the communication purposes. The WSNs are well known for their resilience, mobility, heterogeneity, scalability, low cost, concurrent processing and security. Some of the challenges to this wireless network are accuracy, time synchronization, data collection, etc.

The organization of this document is as follows. In Section 2 (**Methods and Material**), I'll give detail of any modifications to equipment or equipment constructed specifically for the study and, if pertinent, provide illustrations of the modifications. In Section 3 (**Result and Discussion**), present your research findings and your analysis of those findings. Discussed in Section 4(**Conclusion**) a conclusion is the last part of something, its end or result.

II. METHODS AND MATERIAL

The main components of the proposed system are clearly depicted below. Zigbee is used for memory relted

operations. EARA is the Energy Aware transmission Range Adjusting.

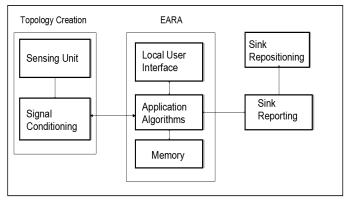


Figure 1: System architecture.

The algorithms used are two in number. The MCP - maximum computation path is the protocol that finds the best suitable path based on

- 1. The node with high energy
- 2. The path with overall maximum energy

Greedy finds the correct number of relocating steps for the base station. A node should remember the location of its neighbors within one hop. Routing is done dynamically. This succeeds if the network is so dense. Thus perimeter is used to find the route in case of void nodes using right hand thumb rule. But the latter alone cannot be used due to its longest path. Thus if one fails, the other compensates.

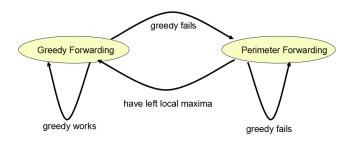


Figure 2 : Protocols Used

Start

- Determine the total coverage area of n sensors
- 2. Select the no. of multi sinks , m
- 3. split the area into 'm' sections
- Position the mobile sinks and let their energy be s_i
- Compute the neighbour nodes for each sensor n_i by sending 'hello' message
 - Calculate the distance , d_i
- Compute their energy, e,
 Adopt greedy and perimeter stateless routing protocol to compute the optimum shortest path to the nearest sink
- Update the best shortest path
 Sense data and report to
- sink

7. Determine the residual energy after every transmission

- 8. If $(e_i < s_i)$ or if $(\Sigma e_i < s_i)$
 - Move the sink
 - Move sink towards the lasthop relays (involved in packet transmitting) to improve lifetime.
- 9. Run to check the performance and depict it graphically

Stop

Figure 3. Algorithm

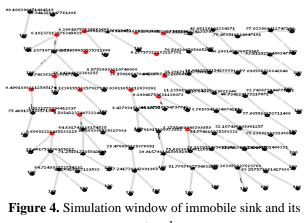
III. RESULTS AND DISCUSSION

The complete picture of the wireless network with a static sink, a mobile sink and multiple mobile sinks are depicted here. The results are obtained based on the simulation in NS2.

A set of 100 sensors are plotted to form a grid network in a 1500 x 1500 area. The sink is equipped with 300 units of energy while the other nodes have 100 units. The transmission loss is taken to be 0.01.

A. Static Sink

The sink remains stationary throughout. It remains constantly tied to a single mote. This eventually results in around 17 failure nodes.



network

B. A Mobile Sink

The sink can move at a radius of 300m and the nodes communicate data at a radii of 100m. In this case, the failure nodes correspond to 6.

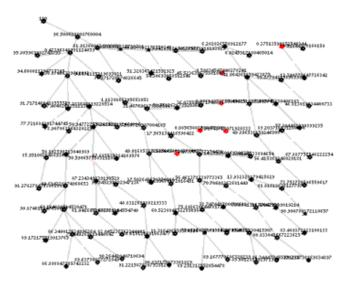


Figure 5. Simulation window of one mobile sink and its network.

C. Two Mobile Sinks

To this network, one more sink is added to monitor the entire coverage. This reduces the failure nodes to just 1 in number.

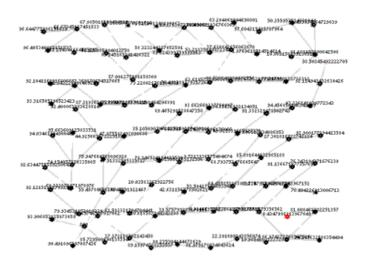


Figure 6. Simulation window of two mobile sinks and its network

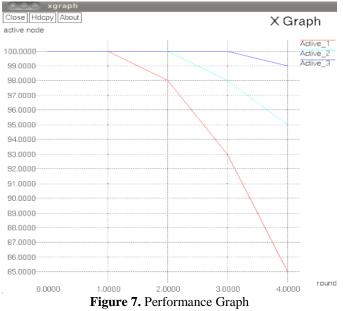
D. Performance Analysis

All the three scenarios are taken here and their performance is studied using Xgraph.

1) Case: The nodes that drain much of their energy ultimately becomes inactive after a while. Thereby the entire route is cutoff from the main stream leading to dormant performance of the entire network.

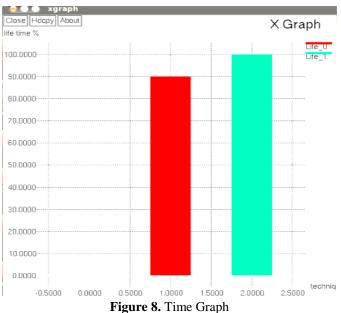
2) Case: Here as the sink is mobile, the entire network gets re-configured when there is a need. Though better when compared to the former, this also covers only area upto 300m.

3) Case: In this situation, with two sinks the entire area is easily patrolled. The network re-arranges accordingly. This considerably boosts the overall performance.



E. Time Analysis

The total time a node is seen to be active is calculated. Cases 2 and 3 are taken into consideration. On an average when the number of sinks increases, the time to live also rises up.



F. Energy Analysis

Based on the amount of residual energy left behind, the case 3 is found to outlive the former.

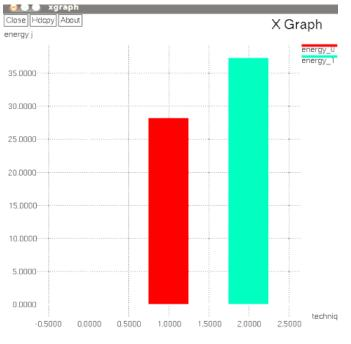


Figure 9. Energy Graph

IV.CONCLUSION

Thus the art of surveillance can become more befitting using this strategy. The proposed model basically computes the shortest path using MCP, then applies greedy and perimeter algorithm to compute the optimum relocating sinks keeping in mind the transmission energy of the nodes. The future work relates to establishing trust among the neighbors using DES algorithm or in a simpler way deploying a trust matrix to rate the surrounding motes inorder to avoid intrusion and hackers.

V. REFERENCES

- [1]. Chu-Fu Wang, Jau-Der Shih, Bo-Han Pan, and Tin-Yu Wu "A Network Lifetime Enhancement Method for Sink Relocation and Its Analysis in Wireless Sensor Networks" in IEEE sensors journal, vol. 14, NO. 6, Taiwan, June 2014.
- [2]. Sheng Yu, Baoxian Zhang, Cheng Li, and Hussein T. Mouftah "Routing Protocols for Wireless Sensor Networks with Mobile Sinks: A Survey" in

IEEE communication magazine, Beijing, China, 2014

- [3]. Taeyoung Kim, Minhan Shon, Mihui Kim, Dongsoo S. Kim, and Hyunseung Choo "Anchor-Node-Based Distributed Localization with Error Correction in Wireless Sensor Networks" in International Journal of Distributed Sensor Networks Volume 2012, Korea
- [4]. Limin Sun and Yanzhong Bi, Jian Ma "A Moving Strategy for Mobile Sinks in Wireless Sensor Networks" in IEEE, china, 2006
- [5]. Adel Youssef, Ashok Agrawala and Mohamed Younis "Accurate Anchor-Free Node Localization in Wireless Sensor Networks" in 24th IEEE international conference, USA, April 2005
- [6]. [6] Ismat K. Maarouf and A. R. Naseer "WSNodeRater - An Optimized Reputation System Framework for Security Aware Energy Efficient Geographic Routing in WSNs" in IEEE/ACS international conference, Dhahran, 2007
- [7]. Can Tunca, Sinan Isik, M. Yunus Donmez, and Cem Ersoy "Distributed Mobile Sink Routing for Wireless Sensor Networks: A Survey" in IEEE communications surveys and tutorials, Turkey, 2014
- [8]. Zoltan Vincze, Dorottya Vass, Rolland Vida, Attila Vidacs, Andras Telcs "Adaptive Sink Mobility in Event-driven Multi-hop Wireless Sensor Networks" in International Conference on Integrated Internet Ad hoc and Sensor Networks-ACM, Hungary, 2006
- [9]. Joakim Flathagen_oivind Kurez and Paal E. Engelstad "Constrained-based Multiple Sink Placement for Wireless Sensor Networks" in Mobile Adhoc and Sensor Systems (MASS), 2011 IEEE 8th International Conference, University of Oslo, 2011
- [10]. Zoltan Vincze, Rolland Vida, Attila Vidacs "Deploying multiple sink in Multi- hop Wireless Sensor Networks" in IEEE international conference, Hungary, 2007
- [11]. https://en.wikipedia.org/wiki/Wireless_sensor_net work