

Themed Section: Science and Technology

Implementation of Smart Bin:Savvy Monitoring System

Syed Hussain Basha, E. Vineetha, A. Priyanka, P. Harish Reddy, C. Bhargav

ECE, JNTUA/BITS, Kurnool, Andhra Pradesh, India

ABSTRACT

This paper displays a practical outline of a savvy squander holder for little scale cases. This framework depends on raspberry pi 3 board and a ultrasonic sensor to screen the totality level of the holder and give SMS cautions utilizing a GSM module. Moreover, the framework will distinguishes the people who going to put the junk in receptacle by utilizing PIR sensor and furthermore a top is set on the highest point of bin when the container is being used. A LCD is put for displaying the level of canister in focal unit. At last, the framework is actualized effectively with a worthy general cost for the expected application. The framework execution was discovered acceptable as indicated by the got test comes about.

Keywords: Raspberry pi 3 Board, LCD, Sensors (PIR, Ultrasonic, CO2), H-bridge, GSM, Arduino.

I. INTRODUCTION

Ecological issues are raised by present day urban communities for squander gathering and disposal. In this manner, shrewd waste administration frameworks wound up basic for urban areas that intend to diminish cost and oversee assets and time. Upgrading the procedure of waste accumulation is the primary reason for the keen arrangements gave by industry. Be that as it may, the cost of applying such arrangements is still generally high. The reason for this work is to show a financially savvy shrewd junk container for restricted and medium scale cases, for example, colleges, villages, streets, factories, etc. The writing of this paper will show a writing audit of past related papers and business arrangements. At that point technique and strategies segment will clarify crafted by the framework and all the equipment and programming utilized as a part of this work, other than the outline of the brilliant waste container. At long last, the consequences of tests will be talked about taken after by conclusions and future work.

II. LITERATURE SURVEY

The most current related work is done on sensor hubs associated with an Arduino board based control station , that uses a GSM module to send the sensor hubs information by SMS to the junk gathering vehicle and to a server facilitating web application by a Wi-Fi association. The sensor hubs of the shrewd canisters depend on the ultrasonic sensor to detect the completion rate as indicated by pre-computed receptacle profundity. Also, a GPS module is utilized to get the receptacle area. The containers in his work are furnished with an accelerometer sensor to detect the opening and shutting of the canister top, a temperature and moistness sensor to check the present natural waste, and a ultrasonic sensor to detect the completion status of the receptacle. Every one of these sensors are controlled by zigbee Pro microcontroller board, which has a worked in Wi-Fi module that is utilized to send the sensors information to a portal. This paper likewise utilized a similar kind of microcontroller board in the door to get the receptacles information and send it to a control station, that contains a server, over GPRS. The microcontroller

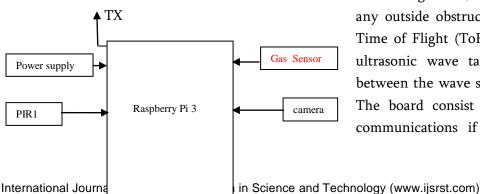
board utilized as a part of this paper was ARM LPC2148. The board is utilized to control HC-SR04 ultrasonic sensor, that measures the container's completion level, and a temperature sensor for observing climate conditions and fire cautions.

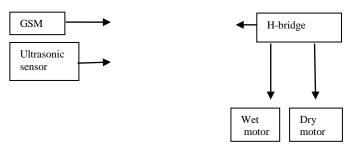
III. METHODOLOGY AND METHODS

This work will put a plan for the savvy waste container, at that point clarify the utilized equipment parts and how it is associated together. It demonstrates the fundamental activity of the framework. The totality status of the canister is controlled by ascertaining the separation between the cover(LID) of the container and the waste by utilizing a sensor. A separation limit will be set by the canister measurements. At the point when the separation estimating sensor shows that the canister is full, at that time a SMS is sent through the GSM module, that contains container ID and ready message, to a predefined number and central control unit. The area of the receptacle is predefined by a sterile specialist who will recognize the filled container by its ID, which got by the SMS caution. The framework will come back to default activity when the container is exhausted by the sterile labourer. A buzzer is placed for alerting the sterile labourer to clean the canister. The canister contains of two separate partitions, one for dry trash and other for wet trash respectively. If the sterile labourer will delay to clean the canister then the decomposed gas is released then it is detected by the CO2 sensor, when the gas is detected then the SMS is sent through the GSM module to the central control unit.

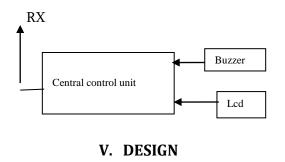
IV. BLOCK DIAGRAM

TRANSMITTER:





RECEIVER:



The framework configuration tries to be financially savvy.

HARDWARE:

The framework structure depends on Raspberry pi 3 model B circuit board. As per the datasheet, it depends on Broadcom BCM2837 SoC having dimensions of 85.6mm*56mm*21mm.Raspberry pi 3 model B is a microcomputer breadboard with incorporated 5V voltage controller and can furnish serial correspondence over USB with a PC for programming. It additionally has 40 extended GPIO pins. The main function of GPIO pins is to allow you to connect to the raspberry pi with an electronic circuit. Ultrasonic running module sensor (HC-SR04) is utilized to recognize the totality level of the waste container. As per the datasheet, this sensor can recognize a 0.5m2 protest from a scope of 20400cm with a 15-degree estimating edge. In addition, it can distinguish fluid and strong items, and furthermore insusceptible to any outside obstruction sources. This sensor returns Time of Flight (ToF) which is the time interim that ultrasonic wave takes to cross back and forward between the wave source and the material boundary. The board consist of a Bluetooth 4.1 for wireless communications if necessary. The raspberry pi 3

1179

model B does not contain any hard disk for that case we are using a micro SD slot is placed for temporary usage. There a DSI display port. The raspberry pi 3 model B has 4 USB ports allowing you connect it to external devices such as keyboard, mouse and so on. There is an Ethernet port that means it uses to connect internet with a wire. A HDMI port is available to connect our raspberry pi board to any screen to see and hear.



Figure 1



Figure 2

A. GSM:

GSM was concocted as a phone framework particular to the 900 MHz band, called "The Primary Band". The essential band incorporates two sub groups of 25 MHz each, 890 to 915 MHz and 935 MHz to 960 MHz. GSM-PLMN has allotted 124 duplex bearer frequencies over the accompanying groups of activity. Uplink recurrence band:890 to 915 MHz(MS transmits, BTS gets).

Downlink recurrence band:935 to 960 MHz(BTS transmits ,MS gets).

Bearer dividing: 200 KHz.

The structure depends upon GSM module (sim800L) to send SMS totality alerts. As demonstrated by the datasheet, the module can be controlled by sending charges over its 5V serial port.

B. SOIL MOISTURE SENSOR:




Figure 3

This sensor is utilized for identifying the wet garbage in the receptacle which was put by the general population in the canister. This sensor get enacts when the fluid substance gets touched to the two conduction materials, When the sensor get actuated then the dc engine which was associated with the canister will turn and the cover will opens for gathering the garbage.

C. IR SENSOR:



Figure 4

The IR sensor is utilized for recognizing the dry waste. as carbon monoxide which is let out when the garbage This sensor gets actuated when the general population will put the dry waste in the container then the dry engine associated with the sensor will enacts and cover will opens and the waste is gathered.

At long last this course of action of dry and wet waste partition is indicated independently by utilizing these two sensors.

The Rx reception apparatus of control unit will gets the message which was transmitted by transmitter at raspberry pi 3 demonstrate B circuit and furthermore in the focal control unit we have utilized the Arduino board as beneficiary. The Arduino board is simply put for just collector reason.

D. PIR SENSOR:

In addition, a PIR development marker (HC-SR501) is used to identify when the garbage canister is being used. As demonstrated by the datasheet, this sensor has a distinguishing extent of 120 degrees inside 7 meters. The utilization event is actuated by the PIR sensor.

Figure PIR sensor is shown below.



Figure 6

E. GAS SENSOR:

The gas sensor utilized as a part of this MQ6. This sensor identifies the hazardous poisonous gases susch

is disintegrated.

Figure Gas sensor(MQ6) is shown below.



Figure 7

F. ULTRASONIC SENSOR:

Ultrasonic running module sensor (HC-SR04) is used perceive the totality level of the waste compartment. According to the datasheet, this sensor can perceive a 0.5m2 dissent from an extent of 20400cm with a 15-degree evaluating edge. Moreover, it can recognize liquid and solid things, and besides invulnerable to any outside block sources. This sensor returns Time of Flight (ToF) which is the time interval that ultrasonic wave takes to cross back and forward between the wave source and the material

Figure Ultrasonic sensor



Figrue 8

We have put a camera for security reason, for example, for burglary occurance and this is set closer to the canister. Here 2 DC engines are utilized for dry and wet waste partition.

Figure The figure shows the hardware kit of our project.




Figure 9

SOFTWARE:

Raspbian is a free working framework in light of Debian streamlined for the Raspberry Pi equipment. A working framework is the arrangement of fundamental projects and utilities that influence your Raspberry Pi to run. In any case, Raspbian gives in excess of an unadulterated OS. The most well known OS for the Rasp Pi is unquestionably Raspbian. A custom rendition of Debian GNU/Linux uncommonly customized for the smaller than expected PC. Linux is decided for gadget programming. Debian is broadly utilized as a part of server frameworks, and it shapes the reason for a few prominent work area circulations, for example, Ubuntu. Raspbian is accessible in two variations: hard buoy and delicate buoy. The distinction between these variations needs to do with how the framework handles gliding point numbers. The hard buoy shape is substantially quicker, so you will probably lean toward it in all cases.

Subsequent to booting, Raspbian naturally begins the raspi-config device that gives you a chance to tweak key settings, for example, the watchword and time zone in a little menu. You'll see no execution issues with customary undertakings, at any rate on the B show with 512MB of RAM. Raspbian is properly viewed as the standard conveyance for the Rasp Pi. On one hand, it encourages a newcomer's initial steps with the small PC, which is the reason it additionally shapes the premise of numerous instructional exercises. Then again, propelled clients who have utilized Debian or one of its subordinates as of now feel good with it.

VI. RESULTS

The system worked as proposed for it to do.we have seen that when the receptacle is full then ultrasonic sensor get distinguishes and sends SMS as "DUSTBIN FULL" through GSM to the enrolled portable number and furthermore when the perilous gas is identified like CO2 then the gas sensor wet identifies and sends SMS as "Unsafe GAS DETECTED" as appeared in figure



Figure 10. The above fig shows us the message received from GSM to registered mobile when the caution is detected.

VII. CONCLUSION

We have implemented smart bin for garbage or junk monitoring process. The total process is carried ou the Raspberry pi 3 circuit and done automatically by the sensors which are attached to the total hardware kit. By the sensors functioning the half off the process is carried out. The main concept of our project is to collection of waste only when the SMS is received through the GSM. we have used various applications such as detecting the obstacle, level knowing, displaying the cautions.

VIII. FUTURE WORK

The future work can be done by using IOT(internet of things) and by using solar panel for power supply.

IX. REFERENCES

- [1]. B. Chowdhury and M. U. Chowdhury, "RFID-based Real-time Smart Waste Management System," in Australasian Telecommunication Networks and Applications Conference, 2007, no. December, pp. 175–180.
- [2]. A. Zanella, N. Bui, A. Castellani, L. Vangelista, and M. Zorzi, "Internet of Things for Smart Cities," IEEE Internet Things J., vol. 1, no. 1, pp. 22–32, 2014.
- [3]. F. Mattern, "From smart devices to smart everyday objects," Proc. Smart Objects Conf., no. April, pp. 15–16, 2003.
- [4]. BigBellySolar, "CNN Solar Powered Trash Compactors," 2010. [Online]. Available: https://www.youtube.com/watch?v=8e8Be9rq_C8.