

# Synthetic Study on Chalcone and their Dihydropyrimidinone and Dihydropyrimidinethione Derivatives

Basavaiah Umesha<sup>1</sup>, Sowbhagya<sup>2</sup>, Yeriyur Basavaiah Basavaraju<sup>\*1</sup>

<sup>1</sup>Department of Studies in Chemistry, University of Mysore, Manasagangotri, Mysuru, Karnataka, India <sup>2</sup>Department of Studies in Organic Chemistry, University of Mysore, Manasagangotri, Mysuru, Karnataka, India

## ABSTRACT

A series of chalcones, dihydropyrimidinone and dihydropyrimidinethione derivatives were synthesized in good yields by Claisen Schmidt reaction of acetophenones with substituted aldehydes in the presence of sodium hydroxide in water-ethanol mixture followed by the condensation reaction of chalcones with urea and thiourea in ethanol respectively. The structures of the synthesized compounds were elucidated based on spectroscopic evidence. **Keywords :** Chalcone, Urea, Thiourea, Dihydropyrimidinone, Dihydropyrimidinethione.

#### I. INTRODUCTION

Pyrimidine derivatives such as dihydropyrimidinones, dihydropyrimidinthiones are having important drug potential due to their pharmacological activities. Dihydropyrimidinones exhibit a wide range of biological activities such as antiviral [1], antitumour [2, 3], antibacterial [4, 5], and anti-inflammatory [6] properties. In addition, these compounds have emerged as potential calcium channel blockers [7], antihypertensive [8],  $\alpha 1a$ – adrenergic antagonists [9] and neuropeptide antagonists [10]. Over the past decade, dihydropyrimidin-2(1H)thiones and their derivatives have been used as the dihydropyrimidine scaffold displays a fascinating array of pharmacological and therapeutic properties [11]. These dihydropyrimidinthiones compounds possess a wide spectrum of biological and therapeutic properties such as antibacterial [12], anti-viral [13], anti-tumor [14, 15], anti-inflammatory [16], anti-fungal [17], antihypertensive [18], anti-HIV [19], as well as alaantagonists [20, 21], neuropeptide Y (NPY) antagonists and anticarcinogencic [23] activity. [22] These compounds are also used as analgesic [24], blood platelet [25], aggregation inhibitory activity [26] and calcium channel blockers [27]. This observation led us to synthesize some newer dihydropyrimidinones and dihydropyrimidinethiones derivatives.

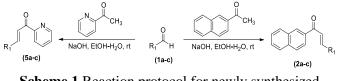
### **II. METHODS AND MATERIAL**

All the reagents and chemicals were purchased from Merck. They were used without further purification. Melting points were taken in open capillary tubes and are uncorrected. Thin layer chromatography (TLC) is performed with E. Merck precoated silica gel plates (60F-254) with iodine as a spot developing agent. Acme, India silica gel, 60–120 mesh is used for column chromatography. IR spectra in KBr pellets were recorded on Perkin-Elmer model 683 spectrometers. <sup>1</sup>H NMR (400 MHz) spectra were recorded using tetramethyl silane (TMS) as an internal reference on Bruker spectrometer, Elemental analysis were performed on a Perkin-Elmer 2400. Mass spectra were obtained by Water-Q-TOF ultima spectrometer. Micro analytical data were obtained by elemental-Vario EL-III.

### **III. RESULT AND DISCUSSION**

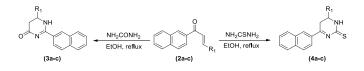
novel chalcones, In this study, а series of dihydropyrimidinone and dihydropyrimidinethione derivatives were synthesized by known chalcone route. Scheme 1 illustrates the synthetic route for the preparation of chalcones. Chalcones were prepared by the Claisen-Schimdt condensation reaction of an aryl methyl ketones in the presence of a sodium hydroxide to form an  $\alpha$ , $\beta$ -unsaturated ketone (enone) in water-ethanol mixture. The base sodium hydroxide abstracts acidic

proton from acetophenones. Acetyl group in acetophenones which is readily resonance with adjacent carbonyl groups to form enolate ion. It readily reacts with carbonyl groups of the substituted aldehydes. Later oxy anion abstracts a proton from ethanol. The  $\beta$ hydroxyl ketone looses a molecule of water to form chalcones. In the initial step, chalcones (2a-c) and (5a-c) were synthesized by condensing 1-(naphthalen-2yl)ethanone (0.85 g, 5 mmol) and/or 1-(pyridin-2yl)ethanone with substituted aromatic aldehvdes in ethanolic sodium hydroxide solution at room temperature (scheme 1).



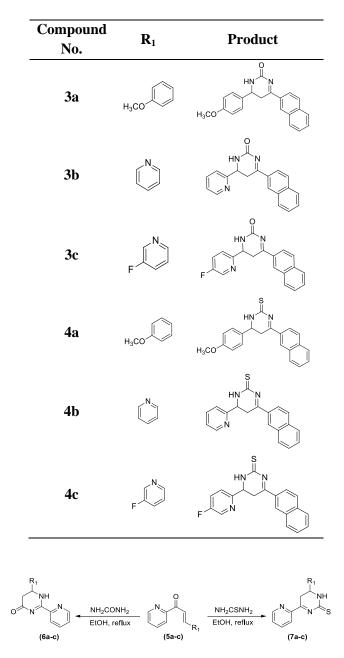
Scheme 1 Reaction protocol for newly synthesized chalcones (2a-c) and (5a-c)

The synthetic route (scheme 2 and scheme 3) describes the synthesis of novel dihydropyrimidinone and dihydropyrimidinethione derivatives. From the chalcone derivatives, the various heterocyclic derivatives like novel dihydropyrimidinone (table 1) and dihydropyrimidinethione derivatives (table 2) were synthesized via cyclocondensation with urea and thiourea respectively. The purity of the newly synthesized compounds was checked via TLC using various mobile bases and were identified by spectral data. Structures of the novel synthesized compounds were confirmed by both analytical and spectral data (<sup>1</sup>H NMR, IR spectroscopy, Mass Spectroscopy).



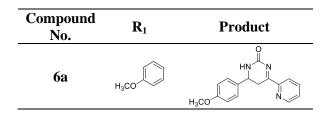
Scheme 2 Reaction protocol for newly synthesized naphthalenyldihydropyrimidinone (**3a–c**) and naphthalenyldihydropyrimidinethione derivatives (**4a-c**)

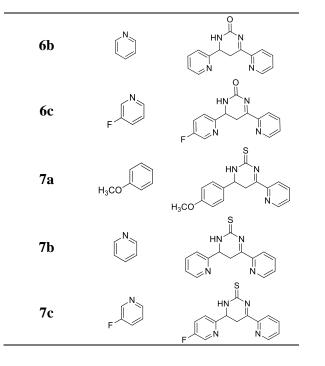
Table 1Chemical structure of newly synthesizednaphthalenyldihydropyrimidinone (3a-c)andnaphthalenyldihydropyrimidinethione derivatives (4a-c)



Scheme 2 Reaction protocol for newly synthesized pyridinyldihydropyrimidinone (6a–c) and pyridinyldihydropyrimidinethione derivatives (7a-c)

Table 2Chemicalstructureofnewlysynthesized pyridinyldihydropyrimidinone(6a-c)andpyridinyldihydropyrimidinethionederivatives(7a-c)





### **IV. CONCLUSION**

In conclusion we describe the Claisen-Schmidt reaction of chalcones with substituted aldehydes in the presence of sodium hydroxide in water-ethanol mixture and six membered dihydropyrimidinone and dihydropyrimidinethione moieties attached to naphthalene and pyridine moieties. The structures of all products were confirmed by the elemental analysis and spectroscopic studies.

#### V. ACKNOWLEDGMENT

The authors are thankful to University of Mysore, Mysuru, for providing good lab facilities and spectral data.

#### **VI. REFERENCES**

- [1] Brogna A, Ferrara R, Bucceri AM, Catalano F, Natoli G, Locata V (1998) Gastric emptying rates of solid food in relation to body mass index: an ultrasonographic and scintigraphic study. Euro J adiology 27:258-263
- [2] Sahi Y, Sun B (2005) The effects of ultrasonic wave on oil adsorption of alcohol precipitated soy protein concentrate. Shipin Gongye Keji 26:84-86
- [3] Burstein M, Lewi S (1952) The physical properties of the plasma clot; compressibility and retraction by ultrasonics. Soc Biol Fil 146:1544-1546

- [4] Shung KK, Reid JM (1978) Ultrasound velocity in major bovine blood vessel walls. J Acoust Soc 64:692-694
- [5] Nikoonahad M, Iravani MV (1989) Focusing ultrasound in biological media. IEEE 36:209-215
- [6] Halstenberg S, Heimburg T, Hianik T, Kaatze U, Krivanek R (1998) Cholesterol induced variations in the volume and enthalpy fluctuations of lipid bilayers. J Biophys 75, 264-271
- [7] Achiron A, Edelstein S, Ziev-Ner Y, Givon U, Rotstein Z, Barak Y (2004) Bone strength in multiple sclerosis: cortical midtibial speed-ofsound assessment. Mult Scler 10:488-493
- [8] Fahey M, Ko HH, Srivastava S, Lai WW, Chatterjee S, Parness IA, Lytrivi ID (2009) A comparison of echocardiographic techniques in determination of arterial elasticity in the pediatric population. Echocardiography 26:567-573
- [9] Fuller ER., Granato AV, Holder J, Naimon ER (1974) Ultrasonic studies of the properties of solids. Methods Exp Phy 11:371-441
- [10] Baud JM, Lemasle P, Gras C, De CB, Tricot JF (1988) Doppler ultrasonic evaluation of the embolism-causing potential of carotid artery plaques apropos of 113 macroscopic findings. J des maladies vasculaires 13:33-40
- [11] Kappe CO (2000) Recent advances in the Biginelli dihydropyrimidine synthesis, new tricks from an old dog. Acco Chemi Res 33:879-888
- [12] Champaneri HR, Modi SR, Naik HB (1994) Synthesis and antibacterial activity of 6-(2'hydroxy-5'-methylphen-1'-yl)-3-acetyl-4substitutedphenyl-3,4-dihydropyrimidine-2-thiols. Asi J Chem 6:1057-1058
- [13] Wiebe LI, Knaus EE, Cheraghali AM, Kumar R, Morin KW, Wang L (1995) 5-Halo-6-alkoxy-5,6dihydro-pyrimidine nucleosides, antiviral nucleosides or nucleoside prodrugs. Nucleo Nucleotides 14:501-505
- [14] Goldmann S, Stoltefuss J, Paessens A, Graef E, Lottmann S (1999) New 2-heterocyclic substituted dihydropyrimidines. Ger Offen 16pp.
- [15] Hanna MA, Girges MM, Moawad EB, Hassan HM (1989) Novel anchored nitrogen-containing heterocycles of potential biological activity from 2,3-dioxobutanethioanilide 2-arylhydrazone. Chemi Pap 43:651-659

- [16] Sondhi SM, Magan A, Sahu R, Mahesh VK, Shukla R, Patnaik GK (1994) Evaluation of some anti-inflammatory pyrimidobenzimidazoles synthesized via novel tin(II) chloride-hydrochloric acid assisted water addition and reduction of 4,4,6-trimethyl-1-(2-nitroaryl)-1,4dihydropyrimidine-2(*3H*)-thiones. Synthesis. 11:1175-1180
- [17] Modha J, Datta N, Parekh H (2001) Synthesis and biological evaluation of some new 3,4dihydropyrimidin-2-thiols. Farmaco 56:641-646
- [18] Rovnyak GC, Atwal KS, Hedberg A, Kimball SD, Moreland S, Gougoutas JZ, O'Reilly BC, Schwartz J, Malley MF (1992) Basic 3substituted-4-aryl-1,4-dihydropyrimidi ne -5carboxylic acid esters, potent antihypertensive agents. J Medi Chem 35:3254-3263
- [19] Sondhi SM, Verma RP, Singhal N, Sharma VK, Husiu C, Vargiu L, Longu S, La Colla P (2000) Anti-HIV, antibacterial and antifungal potential of a variety of heterocyclic compounds containing nitrogen and/or sulphur Ind J Pharma Sci 62:71-76
- [20] Sidler DR, Barta N, Li W, Hu E, Matty L, Ikemoto N, Campbell JS, Chartrain M, Gbewonyo K, Boyd R, Corley E, Ball RG (2002) Efficient synthesis of the optically active dihydropyrimidinone of a potent α1a 1A-selective adrenoceptor antagonist. Cana J Chem 80:646-652
- [21] Takahashi D, Izawa K (2005) Method for the production of 5-protected aminopyrimidine compounds and intermediates thereof with NK1 antagonistic activity. Eur Pat Appl 16pp.
- [22] Bruce MA, Poindexter GS, Johnson G (1999) Dihydropyrimidinone derivatives as neuropeptide Y antagonists. Expert Opinion on Therapeutic Patents. 9:321-325
- [23] Fujita K, Nakayama H, Ichikawa W, Yamamoto W, Endo H, Nagashima F, Tanaka R, Miya T, Sunakawa Y, Yamashita K, Mizuno K, Ishida H, Araki K (2009) Pharmacokinetics of 5-fluorouracil in elderly Japanese patients with cancer treated with S-1 (a combination of tegafur and dihydropyrimidine dehydrogenase inhibitor 5-chloro-2,4-dihydroxypyridine) Drug Meta Dispo 37:1375-1377
- [24] Gonzalez-Rosende M, Olivar T, Castillo E, Sepulveda-Arques J (2008) 2-sulfonyliminodi

hydropyrimidinethines, a novel class of analgesic compounds. Archivder Pharma 341:690-695

- [25] Van K, Andre BP, Van L, Blom M, Mul E, Van G, Albert H (1998) The activity of dihydropyrimidinthiones dehydrogenase in human blood cells. Adva Experi Medi Bio 431:823-826
- [26] Ranise A, Bruno O, Schenone S, Bondavalli F, Falcone G, Filippelli W, Sorrentino S (1997) Synthesis of 6-thiosubstituted 5-ethoxycarbonyl-1,3-diphenyl-2-thioxo-2,3-dihydropyrimidin 4(1H)-ones, 6-substituted 5-hydroxy-1,3-diphenyl-2,3-dihydrothieno[2,3-d]pyrimidin-4(1H)-ones and their esters with local anesthetic, antiarrhythmic, antiinflammatory and analgesic activities. Farmaco 52:547-555
- [27] Mohan KC, Ravikumar K, Shetty MM, Velmurugan D (2003) Crystal and molecular structures of 4-aryl-1,4- dihydropyrimidines: Novel calcium channel antagonists. Zeit Fuer Krista 218:46-55