

Diversity of Phytoplankton and Assessment of Water in Two Lakes of Telangana State, India

M. Srinivas, M. Aruna

^{*}Department of Botany, Telangana University, Dichpally, Nizamabad, (T.S.), India ^{*}Corresponding author : drarunatu@gmail.com

ABSTRACT

Fresh water Algae are most diverse and ubiquitous organism on earth. Algae in fresh water have numerous environmental functions and are based upon the recycling of nutrients. Urbanization has led to the pollution of surface water bodies resulting in extinction of some species and some species have increased enormously making water unfit for drinking and reaction. The present study documents the of richness of two lakes, Komati Cheruvu and Erra Cheruvu in Siddipet district of Telangana State, India. Physico-chemical parameters of two lakes and their relation to the growth and distribution of planktonic population have been evaluated by standard procedure. The qualitative survey was carried out during the period, April 2015- March 2016. Algal members were collected from two lakes. The genera recorded majorly belonged to Chlorophyceae, Bacillariophyceae, Cyanophyceae and Euglenophyceae. The species of *Spirogyra, Oscillatoiria* were most frequent among all the collected members of Erra cheruvu lake in Siddipet and *Pediastrum, Scenedesums* were most dominant in Komati cheruvu lake. Among Chlorophyceae *Pinnularia, Navicula* were found to be abundant. Desmids were represented by a large number of *Cosmarium* and *Closterium*. Chrysophyceae and dinophyceae were completely absent

Keywords : Diversity, Phytoplankton, Lakes, Komati Cheruvu, Erra Cheruvu.

I. INTRODUCTION

Natural resources are the important wealth of our country, water is one of them. Water is a wonder of the nature. "No life without water" is a common saying depending upon the fact that water is one of the naturally occurring essential requirement of all life supporting activities (Simpi *et.al.*,2011). Water is an essential requirement for all forms of life needs, protection from pollution which otherwise cause a threat to human life. Environmental conditions such as salinity, oxygen, temperature and nutrients influence the composition distribution and growth of its biota (Swami *et al.*, 2000).

Phytoplankton constitutes the very basis of nutritional cycles of an aquatic ecosystem. They form a bulk of food for zooplankton, fishes and other aquatic organisms. Phytoplankton is one of the initial biological component from which the energy is transferred to higher organisms through food chain (Ananthan *et al.*, 2004. Tiwari *et al.*, 2006).

Phytoplankton represents the microscopic algal communities of water bodies and the pioneer of aquatic pond chain. The productivity of an aquatic system is directly related to diversity of They are source of food phytoplankton. for zooplankton, fishes and other aquatic organisms. According to Harikrishnan et al.,(1999), the maintenance of a healthy aquatic ecosystem depends

on the physico-chemical and the biological diversity of ecosystem. Physico-chemical parameters effect plankton distribution, occurrence and species (Raymond, 1983). Diversity diversity of phytoplankton responds rapidly to changes in the aquatic environment particularly in relation to silica and other nutrients (Chellappa et al., 2008). In India, diversity of phytoplankton in different freshwater bodies along with their physic-chemical characteristics were studied by earlier workers (Veereshakumar and Hosmani 2006, Tiwari and Shukla 2007, Senthilkumar and Das 2008).

The physical and chemical characteristics of water bodies affect the species composition, abundance, productivity and physiological conditions of aquatic organisms. These stressed systems support an extraordinary high proportion of the worlds's biodiversity. The phytoplankton in a reservoir is an indicator of the important water quality. are recognized Phytoplanktons worldwide as bioindicators in the aquatic environment (Yakubu et al., 2000). Phytoplankton is one of the most essential characteristics of the aquatic ecosystem for maintaining its stability and a means of coping with any environmental change (Jayaraman et al., 2003). Water maintains an ecological balance between various groups of living organisms and their environment (Kumar at al., 2009). The main objectives of the study were to determine phytoplankton diversity and water quality in lakes and to study the effects of physic-chemical parameters on phytoplankton diversity.

Many workers have carried out hydrological studies on ecosystem. The significant contributions are of (Suganan 1995, Sabu and Abdul 1998, 1999 and Krishnamurthy 2002).

TOPOGRAPHY OF THE LAKES



Figure I : VIEW OF KOMATI CHERUVU & ERRA CHERUVU



I (a) - KOMATI CHERUVU



I (b) - ERRA CHERUVU

The study area:-

The present study was carried out in two fresh water lakes, from April-2015 to March 2016. Samples were collected monthly intervals. (Fig-1) Siddipet one of the 31 districts of Telangana region of T.S. lies between 18° 05¹30¹¹ latitude, 78° 50¹ 45¹¹ Longitude of Komati Cheruvu and Erra Cheruvu latitude was18° 7¹ 30¹¹, 78° 50¹ 30¹¹ Longitude and The lake, Komati Cheruvu and Erra Cheruvu is focused in Fig-1(a) & Fig1(b) in Siddipet located at 18.00°N,78.53°E coordinates. Both are comparably large sized lakes with a water spread areas of 100 to 130 hectares. The lake is rub fed during monsoon period. The water of both lakes is mainly used for drinking purpose and also to cultivate paddy crops in and around the lake area.

Phytoplankton samples were collected from surface water at two stations samples of identified stations of both lakes at depth of more than one feet using polythene cans of two liter capacity, bottles and small vials at fresh water lakes: Komati Cheruvu and Erra Cheruvu of Siddipet region. Samples were obtained from subsurface layer and in some cases from a depth of 1 or 2 m using peristaltic pump and immediately preserved with 4% formalin for quantitative and Qualitative analysis. Additional samples were taken with a 15pm net, were collected as a complement for taxonomic identifications for the enumeration of phytoplankton, all the living specimen were observed under microscope for algal diversity and the microphotographs were taken with the help of Sony digital camera. The identification of phytoplankton up to the level of species was made with the help of literature cited [Deshikachary (1959), Presscott (1964), Anand (1998)]. Tropic status of the lake was assessed using Nygaard's indices. In these investigations P^H and temperature were maintained. The P^H was measured on the spot using P^{H} paper and later conformed in the laboratory using digital PH meter. The chemical analysis was carried out following the methods suggested by Trivedy and Goel (1986) and Standard methods of APHA (2005).

II. RESULTS AND DISCUSSION

The results obtained related to analysis of water were represented in Table-II. Table-I focuses on richness of phytoplanktons observed among the algal groups Chlorophyceae showed the highest species richness. Some of these species were polymorphic (Pinnularia microsturon and Nuvicula *muticopsis*). Bacillariophyceae, Euglenaceae and Cyanophyceae. The phytoplankton population was stable during the months of April and May. The density slowly declined during June and pre monsoon period and the lowest value were recorded during the month of December 2015. In the present study, the maximum phytoplankton production coincided with the optimum water depth of 1 m. this is an agreement with the earlier findings of Sukumaran and Das (2001) in some fresh water reservoirs of Karnataka. In the present investigation it may be noted that the phytoplankton population of the lake appears closely related with the seasonal variations in hydrography. Though the lakes of siddipet were large, its phytoplankton composition, distribution, richness and diversity and their nutrients are almost similar to that of other major Indian reservoirs.

The data obtained on the diversity of algae in two fresh water lakes of Siddipet region is mainly based on the factors of both internal and external respectively. The water temperature plays an important role in controlling the occurrence and abundance of phytoplankton Nazneen, (1980), Verma and Mohanty (1995) have reported direct relationship between p^H 5 to 8.5 is ideal for phytoplankton growth and this found to be true in the present investigation.

Temperature is an important factor which regulates biological activates in the aquatic environment. In the present investigation maximum temperature was during April and May and minimum in January and November. Water temperature influenced aquatic weeds and algal blooms (Zafer 1968) and surroundings air temperature (Guptha & Sharma 1993). All metabolic & physiological activities such as reproduction, seeding, movements and distribution of aquatic organism are greatly influenced by water temperature.

The pH is an important parameter which determines the suitability of water for various purposes. In the present investigation, pH concentration ranged from 7.01 to 7.81 maximum value in February with minimum in August. In many of the collections the pH value remained neutral. However the average values for two lakes in all seasons were taken into account and was found to be slightly alkaline. The present work is in coincidence earlier researchers with like Ambasht (1971) and Yogendra and Puttaiah (2008).

A maximum of 61 mg/L, 92 mg/L and minimum of 16 mg/L, 13 mg/L Carbonates were recorded in Komati Cheruvu and Erra cheruvu. Bicarbonate analysis showed fluctuated values during the present investigation. In Komati cheruvu maximum value was 92 mg/L, in Erra cheruvu maximum was 116 mg/L. and minimum 46 mg/Lin Komati cheruvu , and 42 mg/L value in Erra cheruvu were recorded. Tisser et al., (2008) reported change in carbonates and bicarbonates which also depend upon release of Co2 through respiration of living organisms. Chloride is one of the most important parameter in assessing the quality of water. Munawar (1970) is of the opinion that higher concentration of chlorides indicates higher degree of organic pollution. In the present investigation, the concentration of chloride was 120.21 mg/L in minimum and Maximum 375.7 mg/L in Komati cheruvu and minimum of 152.11 mg/L and maximum 389.95 mg/L in Erra cheruvu.

The concentration of dissolved oxygen regulates the distribution of aquatic flora and fauna. The present

investigation indicated that the concentration of dissolved oxygen fluctuated between 8.1 to 11.28 mg/L in Komati cheruvu and 8.1 to 10.5 mg/L in Erra cheruvu. Seasonally, the concentration of dissolved oxygen was more during rainy season and least during summer season. This observation is in conformity with the observations of Reddy et al. (1982), and Venkateshwarlu (1993). The highest amount of Total Hardness recorded during present investigation in Komati Cheruvu was maximum of 250 mg/L, minimum 222 mg/L and maximum 92 mg/L minimum 88 mg/L in Erra cheruvu, due to presence of high content of Calcium and Magnesium ions in addition to sulphate and nitrate in the sewage waste added during monsoon, and lowest hardness recorded in summer due to low temperature and high rate of vegetation in the lake. Angadi et.al., (2005).

Calcium is an important nutrient for aquatic organism and it is commonly present in all water bodies Ansari and Prakash (2000). The maximum 20.16 mg/L, minimum 8.82 mg/L in Komati cheruvu and maximum 20.58, minimum 4.2 in Erra cheruvu was recorded in present investigation. Calcium is present in water naturally, but the addition of sewage waste might also be responsible for the increase in amount of calcium Angadi et al., (2005) and UdhayaKumar et. al,.(2006). The decrease in amount of calcium may be due to its absorption by living organisms. Jhingran V.G (1975) suggested that calcium is one among the most abundant ions in fresh water and plays a pivotal role in shell construction, bone building and plant precipitation. The magnesium act similar to calcium in ion exchange reaction and influence the absorption of sodium equally Paliwal and Yadav (1976). Magnesium is found in various salt and minerals frequently in association with iron compound. Magnesium is vital micronutrient for both plant and animal. Magnesium is often associated with calcium in all kind of water; but its concentration remains generally lower than the calcium Venkatasubramani and Meenabal (2007). The maximum amount of magnesium was 51.19 mg/L,

minimum was 19.0 mg/L in Komati cheruvu and 55.41 mg/L, minimum 19.22 mg/L in Erra cheruvu was recorded during investigation period. Decrease in level of magnesium reduces the phytoplankton population. Govindan and Devika (1991), suggested that the considerable amount of magnesium influence water quality.

The maximum value of nitrate was recorded as 0.09 mg/L in Komati cheruvu lake and 0.9 mg/L in Erra cheruvu lake and minimum value in Komati cheruvu lake was 0.01 mg/L and in Erra cheruvu was 0.1 mg/L. The lowest amount of nitrates recorded during summer due to the utilization by plankton and aquatic plants for metabolic activities. The Sulphates were recorded in Komatic cheruvu as 49 mg/L and in Erra cheruvu 60 mg/L minimum value. The Maximum value in Komati cheruvu was 95 mg/L and 135 mg/L in Erra cheruvu. The phosphates volume in Komati cheruvu was maximum 0.81 mg/L and in Erra cheruvu 2.91 mg/L. Hastler, (1947) observed on algal growth stimulate by phosphorous and nitrates. The minimum value in Komati cheruvu was 0.11 and in Erra cheruvu was 2.12 mg/L. The highest amount was recorded during summer and lowest in winter season due to growth of macrophytes.

TABLE-I : FEW OF PHYTOPLANKTONSPECIES FOUND IN LAKES

	Pediastrum simplex	
	Meyen	
	Pediastrum duplex	
	Meyen	
CHLOROPHYCEAE	Pediastrum tetras	
	(Her.) Ralfs	
	Scenedesmus	
	acutiformis	
	Scenedesmus armatus	
	(Chodat) Smith	
	Scenedesmus	
	perforates	
	Scenedesmus	

	dimorphus (Turp.)		
	Kuetz.		
	Scenedesmus		
	quadricauda (Turp.)		
	Breb.		
	Csmarium granatum		
	Cosmarium leave		
	Ankistrodesmus		
	falcatus (Corda) Ralfs		
	Chlorella ellipsoidea		
	Gerneck		
	Closterium acerosum		
	(Schrank) Her.		
	Closterium purvulum		
	Nageli		
	Spirogyra varians		
	Staurastrum		
	hexaserum (Ehr.)		
	Wittr.		
	Chlorococcum		
	humicola (Naeg.)		
	Rabenh		
	Chlorella pyrenoidosa		
	Chick		
	Tetrahedron trigonum		
	(Naeg.) Hansg		
	Eudorina elegans Her		
	Microspora willeana		
	Lagerheim		
	Oocystis		
	ecballocystiformis		
	Iyenger		
	Chlamydomonas		
	globosa Snow.		
	Microcystis flos-aquae		
	(wittr.) Itz & Rothe		
	Aphanocapsa litroralis		
	Hansgirg		
	Aphanocapsa		
	banarensis Bharadwaja		
CYANOPHYCEAE	Chroococcus disperses		
	(V.Keissler) Lemm.		
	Gloeocapsa magma		
	(breb.) Kuetz		
	Merismopedia elegans		
	G.M. Smith.		
	Merismopedia glauca		

	(Ehr) Noog			Eragillaria Provistriata
	(Ehr.) Naeg.			Fragillaria Brevistriata
Spirulaina major				Grun
(Kutz) Gomont				Fragillaria intermedia
Spirulina princeps				Grun
West. Et West				Synedra Ulna Nitz
Oscillatoria curviceps				Navicula cuspidate
Ag.Ex Gomont				Kuetz.
Anabaena Spiroides				Navicula radiosa
Klebahn				Kuetz.
Anabaena circinalis				Gamphonema
Robenhorst ex Born et				lanceolatum Her
	Flah			Cymbella
	Nostoc purniforme Ag.			naviculiformis
				Auersward
	Nitzschia obtuse W.			
	Smith	EUGLENO	PHYCEAE	Euglena viridis Her
BACILLARIOPHYCEAE	Cyclotella			Phacus acuminatus
	memeghinima			Stokes
	Kuetzing			

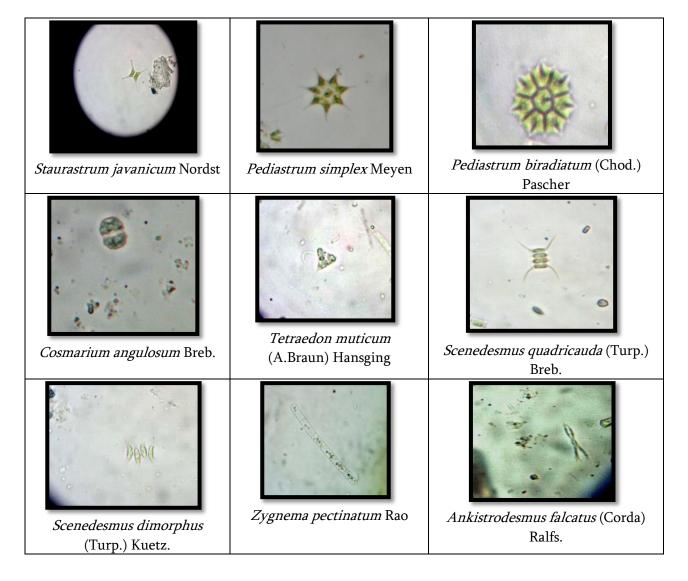
Table-II: Physicochemical parameters with average values of two lakes of Siddipet. (April-2015 to March 2016)

S.NO.	Parameter	Station	Komati Cheruvu		Erra Cheruvu		
			Range	Average	Range	Average	
1	Atmospheric temperature	Ι	26-41	30.88	26-43	31.08	
	(°C)	II	28-41	31.58	26-43	31.33	
2	Water	Ι	22-29	25.25	24-34	28.50	
	temperature (°C)	II	22-29	25.17	24-34	28.25	
3	pH	Ι	8.1-8.5	8.38	8.2-8.8	8.56	
	_	II	8.0-8.8	8.53	8.2-8.6	8.44	
4	Carbonate	Ι	28.42-58.02	47.49	18.56-58.22	40.98	
	(mg/L)	II	24.62-54.22	45.57	44.22-54.44	49.98	
5	Bicarbonate	Ι	128.13-335.59	188.31	183.05-264.74	227.27	
	(mg/L)	II	140.34-280.68	193.02	176.95-264.74	226.17	
6	Chlorides	Ι	105.85-18.15	134.21	138.45-266.85	213.01	
	(mg/L)	II	102.32-177.51	128.80	152.12-191.56	173.19	
7	Dissolved	Ι	1.8-4.8	3.5	1.2-2.9	2.08	
	Oxygen (mg/L)	II	1.8-3.4	2.92	2.2-4.8	3.55	
8	Total	Ι	118-212	166.67	212-290	259.50	
	Hardness (mg/L)	II	128-222	176.83	120-264	209.00	
9	Calcium	Ι	40.08-72.14	52.06	50.82-78.55	61.70	

M. Aruna et al. Int. J. S. Res. Sci. Technol. 2018 September-October-2018; 4(10): 245-256

-						
	(mg/L)	II	33.66-76.95	55.30	52.86-68.13	60.51
10	Magnesium	Ι	17.25-37.94	27.84	29.64-49.14	38.39
	(mg/L)					
	(iiig/L)	II	20.22-42.33	29.65	21.26-38.46	32.33
11	Nitrates	Ι	0.01-0.09	0.06	0.2-0.8	0.51
		II	0.02-0.09	0.06	0.4-0.9	0.73
12	Sulphates	Ι	59-90	75.25	62-135	81.08
		II	49-95	74.75	60-78	67.92
13	Phosphates	Ι	0.11-0.19	0.16	2.12-2.82	2.42
		II	0.12-0.81	0.26	2.23-2.91	2.71

Fig-II: SHOWING FEW OF THE IDENTIFIED SPECIES OF PHYTOPLANKTON PLATE-I CHLOROPHYCEAE



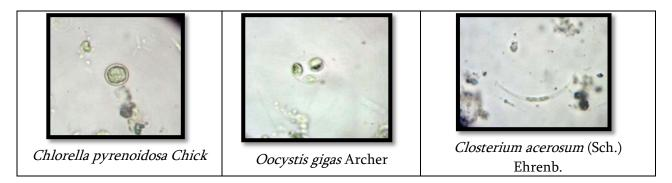


PLATE-II BACILLARIOPHYCEAE





PLATE-III CYANOPHYCEAE

Anabaena circinalis Robenhorst ex Born et Flah.	Microcystis aeruginosa (Kuetz)	Chroococcus minutes (Kirchn)
<i>Spirulina major</i> Kuetz. Ex Gomont	Nostoc pruniforme Ag.	Gleocpsa nigrescens Naeg.
Oscillatoria curviceps Ag. Ex Gomont	Oscillatoria agardhii gomont	Merismopedia tenuissima Lemm.

PLATE-IV EUGLENOPHYCEAE



III. CONCLUSION

Algae in fresh waters have numerous environmental functions and are based upon the recycling of

nutrients. Urbanization has led to the pollution of surface water bodies resulting in decline/extinction of some species. The present study reveals the importance of physic-chemical parameters and their effect on algal biodiversity in selected fresh water lakes of Siddipet region. The genera recorded majorly belonged Chlorophyceae, Bacillariophyceae, to Cyanophyceae and Euglenophyceae (Fig-II). The species of Spirogyra, Oscillatoiria were most frequent among all the collected members of Erra cheruvu lake in Siddipet and Pediastrum, Scenedesums were most dominant in Komati cheruvu lake. Among Chlorophyceae Pediastrum, Scenedesms, and among Cyanophyceae Oscillatoria, Rivularia, and from Bacillariophyceae Pinnularia, Navicula were found to be abundant. Desmids were represented by a large of Cosmarium number and Closterium. Chrysophyceae and dinophyceae were completely absent.

IV. ACKNOWLEDGMENT

We are grateful to Prof. Vidyavati, Former Vicechancellor of Kakatiya University, Warangal for her valuable suggestions and constant encouragement.

V. REFERENCES

- Ambasht, R.S., (1971). Ecosystem study of a tropical pond in relation to primary production of different vegetation zones, Hydrobiologia, 12,pp 57-61.
- [2]. Anand, N. (1998). Indian freshwater microalgae. Bishen Sing Mahendrapal Singh Publishers, p.94.
- [3]. Ananthan G., Sampapthkumar p., Soundarpandian p., & Kannan L., (2004).
 Observation on environmental characteristics of Ariyankuppam esturary and Vermpattinam coast of Pondicherry, Jornal of aquatic biology, 19, pp 67-72.
- [4]. Angadi S.B., Shiddamallayya, N., Patil, P.C.,
 (2005). Limnological studies of Papnash pond, Bidar (Karnataka). J. Environ Biol 26: 213-216.
- [5]. Ansari, K.K. and Prakash, S. (2000). Limnological studies on Tulsidas Tal of Tarai

region of Balrampur in relation to fisheries Poll. Res. 19(4): 651-655.

- [6]. APHA, (2005). Standard Methods for the examination of water and waste water. AWWA, WPCE, New York, 21st Edition.
- [7]. Chellappa, N.T., J.M. Borba and O. Rocha (2008). Phytoplankton community and Physical-chemical characteristics of water in the public reservoir of Cruzeta, RN, Brazil. Braz. J. Biol.,68,477-494.
- [8]. Desikachary, T.V. (1959). Cyanophyta, ICAR, New Delhi.
- [9]. Govindan, V.S., and Devika, R., (1991) studies on Heavy metal profiles of Adyar River and Waste stabilization pond. J. Ecotoxicol Environ. Monit., 1(1) pp 53-58.
- [10]. Guptha, M.C. and Sharma. (1993). Diel variation in selected water quality parameters and zooplankton in a shallow pond of Udaipur, Rajasthan. J.Ecobiol., 5(2): pp. 139-142.
- [11]. Harikrishnan K., Sabu Thamas, Sunil George, Paul Murugan. R., Sathish Mundayoor and Das M.R. (1999). A study on the distribution and ecology of phytoplankton in the Kuttand wetland ecosystem, Kerala. Poll Res. 18(3): 261-269.
- [12]. Hastler, A.D., (1947). Eutrophication of lakes by domestic drainage. Journal of Ecology, 28: 383-365.
- [13]. Jayaraman, P.R., Ganga Devi, T. and Vasudevan Nayer, T. (2003). Water quality studies on Karamana River, Thiruvanathapuram district, South Kerala. Ind. Pollut. Res. 22: 89-100.
- [14]. Jhingran, V.G., (1975). Fish and fisheries of India. Hindustan Publication Corporation, New Delhi, 954.
- [15]. Krishnamurthy, S.R.(2002). Limnology of inflow of water of the Bommanahalli reservoir (NK), Karnataka , In: Symposium on conservation, Restoration and management of aquatic ecosystem, Banglore, December 9-13.

- [16]. Kuamr, A. Sharma.L.L. and Aery, N.C., (2009).
 Physic-chemical characteristics and diatom diversity of jawahar Sagar Lake, Bundi-A Wet land of Rajasthan. Sarovar Saurabh Vol. 5(1): 8-14.
- [17]. Munawar, M. (1970). Limnological studies on fresh water ponds of Hyderabad India II'. The bioscience, "Distribution of unicellular and colonial phytoplankton in polluted and unpolluted environments ", Hydrobiologia, 36: 105-128.
- [18]. Nazneen S. 1980. Influence of hydrological factors on seasonal abundance of phytoplankton in Kinjhar Lake, Pakistan. Int. Revu. Ges. Hdrabiol. 65(2): 269-282.
- [19]. Paliwal, P.V., Yadav B.R. (1976). Irrigation water quality and crop management in the union territory of Delhi report. Water Technology Centre, IART, New Delhi.
- [20]. Prescott, G.W. (1964). Some relationship of phytoplankton to limnology and aquatic biology; Publisher. Amer., Assoc Adv Sci., 10:65-78.
- [21]. Raymond, E.G. (1983). Plankton and productivity in the oceans. 2nd (ed.) vol.1 Pergamon Press 223-237.
- [22]. Reddy, K.R.P.D., Sacco., Graetz, D.A., Campbell, K.L., and Sinclair, L.R., (1982). Water treatment by aquatic ecosystem; Nutrient removal by reservoirs and flooded fields, Journal of Environmental Management, 6(3), pp 261-271.
- [23]. Sabu Thomas and Abdul Azis (1999). Plankton abundance and zonal differentiation in the peppara reservoir. Kerala. India j. Env. And Ecoplan. 1(1&2):21-25.
- [24]. Senthilkumar, P,K. and Das A.K. (2008).Distribution of phytoplankton in some freshwater reservoirs of Karnataka. J. Inland.Fish. Soc. India. 33: 29-36.
- [25]. Simpi, B., S.M. Hiremanth and K.N. S. Murthy 2011. Analysis of water quality using physicchemical parameters, Hosahalli tank in shimoga

District, Karnataka, India. Glob. J. Sci. From. Res.,11:3

- [26]. Sugunan, V.V. (1995). Reservoir fisheries in India. FAO Fisheries Technical Paper No. 345.Rome, FAO. 423 pp.
- [27]. Sukumaran, P.K. and A.K. Das 2001. Distribution of phytoplankton in some fresh water reservoir, Karnataka. J .Inland Fish. Soc. India. 33(2):29-36.
- [28]. Swami, B., S. Suryawanshi and A. Karande 2000.Water quality of Mumbai harbor an update. Indian J. Marine Sci.,29:111-115.
- [29]. Tiwari A, Chauhan SVS (2006). Seasonal phytoplankton diversity of Kitham lake, Agra. J. Environ. Biol. 27:35-38.
- [30]. Tiwari, D. and Shukla, M. (2007). Algal biodiversity and trophic status of some temporary water bodies of Kanpur. Nat. Environ. and Pollut. Tech. 6: 85-90.
- [31]. Trivedy, R.K. and Goel, P.K., (1986). Chemical and biological methods for water and pollution studies, Environmental Publications, Karad, India.
- [32]. UdhayaKumar, J. Natarajan, K. Srinivasn, K. Mohansundari,C. and Balasurami,M. (2006).
 Physicochemical and Bacteriogical analysis of water from Namakkal and Erode Districts, Tamil Nadu. India. Poll. Res. 25(3): 495-498.
- [33]. Veereshakumar, N.S. and Hosmani, S.P.(2006). Algal biodiversity in freshwater and related to physicochemical factors. Nat. Environ. and Pollut. Tech. 5: 37-40.
- [34]. Venkatasubramani, R and Meenambal,T. (2007).
 Study of subsurface water quality in Mattupalayam Taluk of Coimbatore district Tamil Nadu. Nat. Environ. Poll. Tech. 6:307-310.
- [35]. Venkateswarlu, V., (1993). Ecological studies on the rivers of Andhra Pradesh with special reference to water quality and pollution, proceeding of Indian Academy of Science (Plant Science), 96, pp 495-508.

- [36]. Verma J and Mohanty R.C. 1995 Phytoplankton and its correlation with certain physic-chemical parameters of Danmukundpur pond. Poll.Res. 14(2):233-242.
- [37]. Yakubu, A.F., Sikoki F.D., Abowei J.F.N., and Hart S.A. (2000). A comparative study of phytoplankton communities of some rivers, creeks and burrow pits in the Niger delta area. J. Applied sci. Environ Manage. 4:41-46.
- [38]. Yogendra, K. and Puttaiah, E.T., (2008), Determination of Water Quality Index and Suitability of an Urban water body in Shimoga Town, Karnataka, Proceedings of Taal, 2007: The 12th World Lake Conference, pp 342-346 (editors: Sengupta, M. and Dalwant,R.).
- [39]. Zafer. (1968).Certain aspects of distribution pattern of phytoplankton in the lake of Hyderabad. In: Mishra, R. and Gopa(eds.) Proc. Symp, on Recent Advances in Tropical Ecology, Varnasi, India. Pp. 368-375.