

Population Dynamics and Ecological Study of Freshwater Gastropods from Jayakwadi Dam, Aurangabad Maharashtra

Dharmpal C. Wagh, Priyanka M. Shejwal, Dr. Meena Patil

Department of Zoology, Dr. Babasaheb Ambedkar Marathwada University, Aurangabad Maharashtra, India Corresponding Author : dhammwagh@gmail.com

ABSTRACT

The present study that deals with freshwater gastropods and population density from Jayakwadi dam, Paithan. Gastropods were collected from June 2015 to May 2016. A total 3550 gastropod specimens were collected out of 5 family 9 genera and 11 species were recorded and calculate the population density and total percentage i.e. *Bellamya bengalensis* (22.5%), *Bellamya dissimilis* (21.25%), *Tarebia lineate* (19%), *Melanoids tuberculata* (18.5%), *Melania scabra* (12.25%), *Lymnaea acuminata* (12.25%), *Lymnaea luteola* (10.5%), *Indoplanorbis exustus* (8.5%), *Planorbis planorbis* (36.5%), *Physa acuta* (3.25%) and *Gyraulus convexiusculus* (2%). Gastropod population was higher in monsoon season while low population was evident in winter as compared to summer season. And to relevant study that physico-chemical parameters show different seasonal fluctuations. **Keywords:** Gastropod, Occurrence, Ecology, Jayakwadi Dam.

1. INTRODUCTION

Jayakwadi dam is the largest freshwater bodies in Maharashtra. It is at a distance of about 45 Km from nearby Aurangabad city. The physicochemical parameters are very important to understand any kind of aquatic ecosystem. Freshwater mollusks have been known to play significant roles in the public and veterinary health and thus need to be scientifically exploring more extensively (Supian & Ikhwanuddin, 2002).

The phylum Molluscan comprises the soft bodies' animals with or without calcareous shell adapted to almost all habitats with varied ecology. The gastropods are an extremely diverse group, potentially making classification a difficult undertaking. They are divided into three major subclasses: Prosobranchia, Opisthobranchia, and Pulmonates. The two freshwater groups Gastropod and Pelecypoda, the former are divided further into two subclasses: Prosobranchia having gills for water respiration and the other Pulmonates posses' lungs for that use aerial respiration.

The estimated number of mollusc varies from 80,000 species to 1, 35,000 species and the total diversity possibly as high as 2, 00,000. They are second only phylum to arthropods in species richness (Strong et al., 2008). 5070 species of molluscs are reported from India. The global freshwater gastropod fauna is estimated at approximately 4,000 species described, however, the total number of species is probably 8,000 (Strong et al., 2008) with 213 species was reported from India (Subba Rao, 1989). The surveys have shown easily available that species in more abundantly to find out now in their habitats (Subba Rao, 1989) Some gastropods are of great importance for being intermediate hosts of infectious trematodes and other parasites of animals and human beings (Brown, 1994). They feed on algae, zooplankton and organic wastes and provide food for many types of fish, birds and (Dillon, 2000) human beings. described that distribution of freshwater gastropods depends on their abilities to colonize a habitat and survive there. Survival of gastropods is regulated by various Physicochemical factors that play major role to determine the ecological traits associated with a particular species. Various Physico-chemical parameters of water bodies, pollution, diseases and vegetation are among the significant aspects influencing the distribution and abundance of gastropods. According to (Russell-Hunter and Ever sole, 1976) calcium salts in both food and water are important for growth of gastropods.

Therefore, humans are bound to monitor the impact of this activity and natural freshwaters continuously. Thus for a proper understanding of freshwater reservoir ecosystem and its production potential it is necessary to study the inter relationship among Physico-chemical and biological factors of the given environment (Sreenvis asulu et al., 2014). The fate and transport of many anthropogenic pollutants are determined by not only hydrological cycle, but also Physico-chemical processes. In order to mitigate the impact human societies have natural water. It is becoming in creating important to implement comprehensive monitoring regimes so monitoring water resources will quality the water quality. The dam's water has tremendous importance, as they are for drinking water, domestic use and as infrastructure for pisiculture. Eutrophication has become widely recognized problem water quality deterioration (Kim et al., 2001).

The aim of present study was freshwater mollusc fauna of Jayakwadi dam at Paithan, Aurangabad (MS) India are very scarce; especially no research work has been undertaken on mollusc, gastropod fauna of Jayakwadi dam previously. Thus our present studies mostly concentrated on species composition, physicochemical parameters and ecology of gastropods.

2. MATERIALS AND METHODS

2.1 Sample Site:



(A)



(B)

Figure 1. (A) Satellite view of Jayakwadi Dam and Fig. (B) Actual collection site at Paithan, (GPS)(L-19°24'41.106''N, Long-75 °18'51.192''E).

2.2 Physico-chemical parameters:

Physico-chemical parameters were carried out at monthly intervals. Water temperature, Atmospheric temperature, pH, Alkalinity, B.O.D, Hardness, Chloride, Sulphate, Turbidity, Nitrate, Electrical conductivity, Total Dissolved Solids (TDS). Dissolved oxygen was determined by (Winkler's Azide method). All parameters were determined in laboratory by using (APHA, 2005).

2.3 Collection and Identification of Gastropods:

Monthly gastropods samples were collected from June 2015 to may 2016. Sampling sites were selected based on their distribution, extent of shoal habitat with depth less than one meter, and accessibility. Specific sampling localities were recorded by latitude and longitude using a hand held Global Positioning System (GPS),(Fig.1A&B). Gastropods were collected by sight and touch (Crail et.al. 2011). In order to compare the gastropods diversity with the rest of the dam, four stations were selected by using Quadrate method. Specimens were collected by hand picking with wearing hand gloves from the dry areas and where water was shallow scoop net was used. All samples were brought to the laboratory in large plastic bottles. The gastropods were counted and washed in tape water and maintain a plastic trough with aerators in laboratory conditions, photograph and identified by expert ZSI at Pune and using the keys "Molluscan key characters books (Subba Rao, 1989 & 1959).

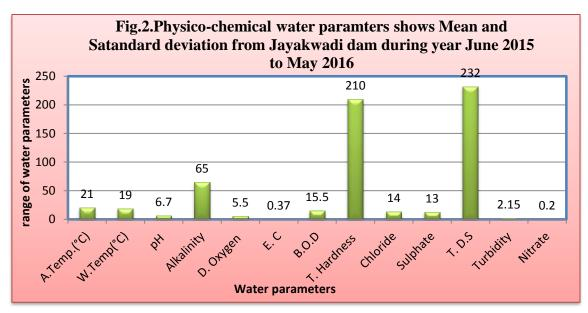
3. RESULTS

3.1 Physico-chemical parameters:

The results were expressed as mean and Standard deviation for each water parameters (Table 1 & fig 2) The Atmosphere temperature (°C) mean was (21 \pm 6.34608), Water temperature (°C) mean was (19 \pm 4.2067), PH mean was (6.7 \pm 0.5484), Alkalinity mean was (65 \pm 17.1435mg/l), Dissolved Oxygen (DO) mean was (4.39 \pm 0.980 mg/l), Electrical Conductivity (EC) mean was (0.37 \pm 0.199 µmhos/cm), Biological Oxygen Demand (BOD) mean was (15.5 \pm 2.078 mg/l), Total Hardness (TH) mean was (210 \pm 109.870 mg/l), mean was (14 \pm 6.2643mg/l), Sulphate mean was (13 \pm 4.7926 mg/l), Total Dissolved Solid (TDS) mean was (232 \pm 29.709 mg/l), Turbidity mean was (0.2 \pm 0.2380 mg/l).

Table1. Physico-chemical parameters shows Mean and standard deviation from jayakwadi dam during yearJune-2015 to May 2016

PARAMETERS	Minimum	Maximum	MEAN ± SD
Atm. Temperature(°C)	21	40	21 ± 6.346
Water temperature(°C)	19	33	19 ± 4.206
pH	6.7	8.4	6.7 ± 0.548
Alkalinity(mg/l)	65	115	65 ± 17.143
Dissolved Oxygen (mg/l)	3.1	6.0	5.5 ± 0.653
Electric Conductivity (µmhos/cm)	0.37	0.90	0.37 ± 0.199
B.O.D(mg/l)	2.1	5.5	15.5 ± 2.078
Total Hardness (mg/l)	210	510	$210\ \pm 109.87$
Chloride(mg/l)	14	30	$14\ \pm 6.264$
Sulphate(mg/l)	13	26.3	$13\ \pm 4.792$
Total Dissolved solid(mg/l)	248	318	232 ± 29.70
Turbidity(NTU)	2.15	6.10	2.15 ± 1.239
Nitrate(mg/l)	0.20	0.91	0.2 ± 0.238



3.2 Population density of gastropods:

During the June 2015 to May 2016, a total of 3550 Specimens were collected from the four sampling stations of Jayakwadi dam. Out of including five family nine genera and eleven species of gastropods were recorded and identified by the expert ZSI Pune. (Table-2 & Fig-3). The gastropod species population was dominated by Genus Bellamya in which B.dissimilis (22.5%) and B.bengalensis (21.25%) were abundantly found at all stations. Family Thiridae, was most diverse having three species including Tarebia lineate, Gray-1828, (19.00%)), Melanoids tuberculata, Muller-1774, (18.5%) & Melania scabra, Muller-1774, (12.25%), (13.5%). in which family thiridae was dominant among three getting second position, in terms of population density. Genus Lymnaea in which having two species L. acuminata Lamarck (12.25%)

and L. luteola Lamarck. (10.5%) *L. acuminata* was dominant among in terms of Population density and it ranked third position in dominance in this data.

The population of *Indoplanorbis exustus* (8.5%), *Planorbis planorbis* (6.5%), *Physa acuta, Draparnaud*-1801,(3.25%) and *Gyraulus convexiusculus, Hutton* 1849, (2.00%) was dominant among in terms of Population density and it ranked fourth position in dominance. were found in very less numbers its compared to another species. The gastropods population size fluctuated markedly during the study period. The gastropod population showed higher number from June to November and lower number from December to May The peak of gastropods were noted in June and lowest number in the month of February. (Fig-4).

Sr.		Sampling Station				Mean ± SD	Percentage
No	NAME OF SPECIES	Ι	II	III	IV	Wiedli ± 5D	%
1.	Bellamya dissimilis (Muller 1774)	21.2	23.1	22.3	23	21 ±1.2909	22.3%
2.	Bellamya bengalensis (Lamarck-18822)	19.2	21	23	22.1	19 ± 1.707	21.25%

Table 2. List of gastropod species and their average annual density contribution (%).

3.	Tarebia lineate (Gray-1828	18.1	19.2	20	19.1	18 ±0.8164	19.00%
4.	<i>Melanoids tuberculata</i> (Muller-1774)	17.2	18.3	20.1	19	17 ± 1.2909	18.5%
5.	Melania scabra (Muller-1774)	13.1	12.2	14	15.2	12 ±1.2909	13.5%
6.	<i>Lymnaea acuminata</i> (Lamarck-1822)	11.2	13.1	12.4	13.3	11 ±0.9574	12.25%
7.	Lymnaea luteola (Lamarck-1822)	9.1	11.3	10.2	10	9 ±0.8164	10.5%
8.	Indoplanorbis exustus (Deshayes-1834)	10.1	8.2	7.3	9.1	7 ±1.2909	8.5%
9.	Planorbis planorbis (Linnaeus-1758)	6.2	5.4	8.1	7.2	5 ± 1.2909	6.5%
10.	Physa acuta (Draparnaud-1801)	4.2	2.4	3.2	4.2	2 ±0.9574	3.25%
11.	<i>Gyraulus convexiusculus</i> (Hutton, 1849)	2	3	1	2	1 ±0.8164	2.00%

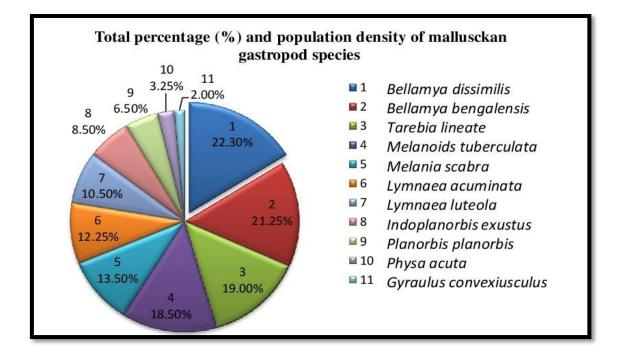


Figure 4.Total percentage (%) and population density of molluscan gastropod species from Jayakwadi dam year June 2015 to May 2016.

The population gastropod density showed positive correlation with density vs. Electric conductivity (R^2 =33.2%), density vs. B.O.D (R^2 =60.5%) and density vs. Turbidity (R^2 =60.2%) (Fig.6-d & 7-i) The similarly observed negative correlation of gastropod density vs. W.Temperature (R^2 =76.6%), density vs. Atm.Temperature (R^2 =66.7%), Density vs. Alkalinity

(R^2 =82.7%), density vs. Dissolved Oxygen (R^2 =54.2%), density vs. T.Hardness (R^2 =37.7%), density vs. T.D.S (R^2 =54.9%), density vs. Chloride (R^2 =47.9%), density vs. Sulphate (R^2 =33.5%) and density vs. Nitrate (R^2 =6.2%).

4. DISCUSSION

The present study shows Atm. Temperature and water temperature range is maximum and minimum (40°C to 21°C) and (33°C to 19°C) in Jayakwadi dam Paithan, Aurangabad (M.S).similarly results recorded by (Salve and Hiware., 2006) reported Atm. Temperature and Water temperature range between 27(°C) to 35 (°C) and 21(°C) to 31.1(°C) where minimum temperature was recorded in winter season and maximum temperature was recorded in summer season from Nagapur near Parli Vaijinath, Beed district. (Mane and Pawar. 2007) reported similar results from Manar river Nanded district. Air temperature was minimum in winter season and maximum in summer season during study period June -2015 to May 2016. This change in temperature may be related to photoperiod. Muley and Patil (2006) reported pH range minimum 7.0 in July and maximum was 8.3 in March from Pauna river, Puna district. The present study pH range minimum in 6.7 in June and maximum in 8.4 May during study period june-2015 to May 2016. Similar results finding have been reported (Korai *et al.,*(2008); Salve and Hiware (2006);Singh(2000); Mishra et al., (1989). Jhingran,(1982); Sakhare and Joshi(2002); Surve *et al.*,(2005).

During study period from June 2015 to may 2016 the Total alkalinity range was recorded maximum and minimum is (115 mg/l to 65 mg/l) in Jayakwadi dam (M.S). Similarly results shows (Reddy *et.al.*, 2009) observed total alkalinity range maximum and minimum was(96m/l to 174mg/l) in Pakhal lake Warangal(A.P). Narayana *et.al* (2008) observed total alkalinity range (38.56mg/l to 61.45mg/l) in Anjanapura reservoir, Karnataka.

In present study shows dissolved oxygen range varied from maximum and minimum is (6.0mg/l to 3.1mg/l) in jayakwadi dam (MS). Similarly results recorded by Kharadkhele *et al.,*(2008) observed D.O range (5.9mg/l to 3.0mg/l) in Nana Nani Park, Latur (M.S). Solanki, (2006) studies on Pandu Lake of Bodhan, (A.P) and reported range (6.60mg/l to 1.70mg/l). Yeole and Patil.(2005).D.O recorded range (7.5mg/l to 6.0mg/l) in Yedshi lake.

In present study sows electric conductivity varied range from maximum and minimum is (0.90 umhos/cm to 0.37umhos/cm).Similarly results shows Sharma *et.al.*,(2007) recorded Electric conductivity range varied from(016 umhos/cm to .63umhos/cm) reported in Sagar village pond, Bikaner, Rajasthan. Khabade *et.al.*, (2002) observed the range of electric conductivity (0.420 umhos/cm to 0.602 umhos/cm) in Lodhe water reservoir.

In present study shows B.O.D range (5.5mg/l to 2.1mg/l) recorded in Jayakwadi dam, Paithan Dist. Aurangabad (M.S). Similarly results recorded by Ingole *et.al.*,(2008) observed B.O.D range (8.0mg/l to 3.2mg/l) in Majalgaon dam, Dist. Beed(M.S).The B.O.D was recorded range (6.94mg/l to 2028mg/l) in Wanparakalpa reservoir Nagapur, near Parli Vaijinath, Beed by Salve and Hiware,(2006).

The present study shows Chloride range (30 mg/l to 14 mg/l) in Jayakwadi dam, Paithan Dist. Aurangabad (M.S).Similarly results recorded by Salve and Hiware,(2006) observed Chloride range(26.6mg/l to 19mg/l) in Wanparakalpa, Reservoir ,Parli Vaijinath, Beed(M.S). Bhatnagar *et.al.*, 2007) observed Chloride range (25.03mg/l to 9.2mg/l) in Jhumri dam, Udaipur, Rajasthan. In present study shows sulphate range (26.3mg/l to 13mg/l) in Jayakwadi dam, Paithan, Aurangabad,(M.S).Similarly results recorded by Reddy et al, (2009); Telkhade *et al.*, (2008).

In present study sows T.D.S shows range (318mg/l to 248mg/l) in Jayakwadi dam, Paithan. Aurangabad, (M.S). Similarly results recorded by Jawale and Patil the T.D.S. observed range (320mg/l to 110mg/l) in Mangrul dam, Jalgaon. Kadam *et.al.*,(2007) recorded

T.D.S range (330mg/l to 110mg/l) in Masoli reservoir Dict. Parbhani.

In present study shows Turbidity range (6.10/NTU to 2.15/NTU) in Jayakwadi dam, Paithan, Aurangabad (M.S).Similarly results recorded by Muhammad-Barzani *et.al.*,(2007) observed turbidity range(28.67/NTU to 4.67/NTU) in Tasik Chinis Feeder River, Pahang, Malaysia. In present study shows Nitrate range (0.91mg/l to 0.20mg/l) In Jayakwadi dam, Paithan, Aurangabad (M.S).Similarly results shows recorded by Reddy *et.al.*,(2009) observed Nitrate range(0.89mg/l to 0.24mg/l) in mangur dam, Jalgaon(M.S). The Nitrate observed range (1.8mg/l to 0.9mg/l) by Rajeshekhae *et.al.*, 2007).

Lodge *et al.*, (1987) concluded that at large biogeography scales the important variables were colonization ability and water chemistry, and at local scales disturbance regimes, competition, and predation were stronger explanatory variables.

The temperature plays a vital role in the physiology of molluscan fauna. Aziz *et al.*, (1996) also reported that the degree of interaction was higher with the rise of

temperature from 20 °C to 35 °C, especially effect of 30 °C was highly significant as far as the duration of reproduction of a gastropods.

According to Pennak (1953) 30 °C is the critical temperature at which mostly the species survive. The population of gastropod was higher in summer which agrees with previous studies (Nazneen *et al.*, 1994). There was a positive correlation of gastropods with the hardness unlike Burdi *et al.*, (2008), Chatterjee *et al.*, (2008) found a negative correlation in between hardness and gastropods from running water (lotic) environment. Our studies differ because of the medium and source of water.

The great majority of molluscan species and the largest number of individuals occur under alkaline conditions (Smith, 2001).

The annual contribution of *B. bengalensis and B.dissimilis* was highest among all species the other prominent contributors were *Tarebia lineate*, *M. tuberculata*, *M.scabra L.acuminata*, *L. luteola*, *Indoplanorbis exustus*, *Planorbis planorbis*, *Physa acuta*, *and Gyraulus convexiculus*.




(a)

(b)









(E)

(f)



(g)

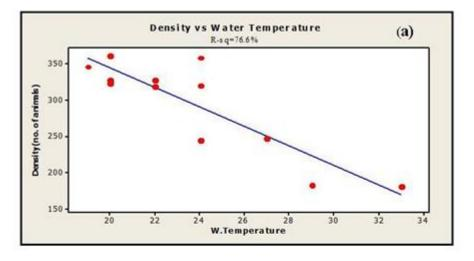
(**h**)

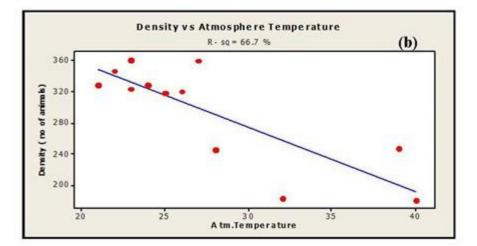




(**k**)

Fig. 3. (a) Bellamya Bengalensis, (b) Bellamya dissimilis, (c) Lymnaea acuminata, (d) Lymnaea luteola (e)Tarebia lineate, (f) Melanoids tuberculata, (g) Melania scabra (h) Indoplanorbis exustus (i) Planorbis planorbis (j) Physa acuta, (k) Gyraulus convexiusculus





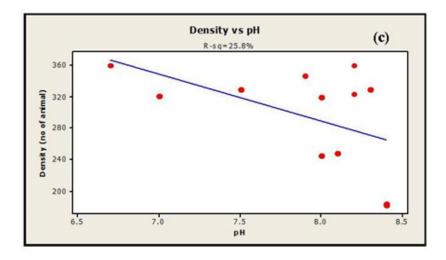
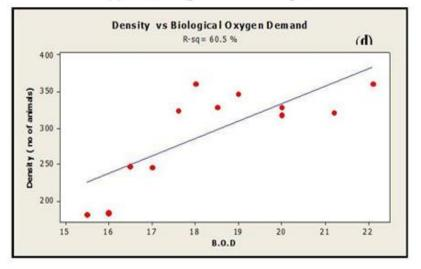
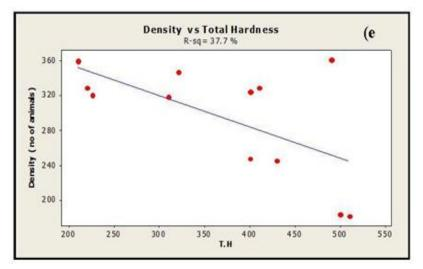


Fig.5.Relationship gastropod density with (a) Water Temperature (b) Atm. Temperature and © pH.





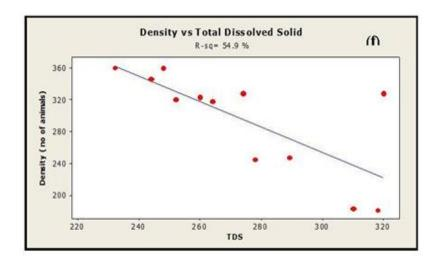
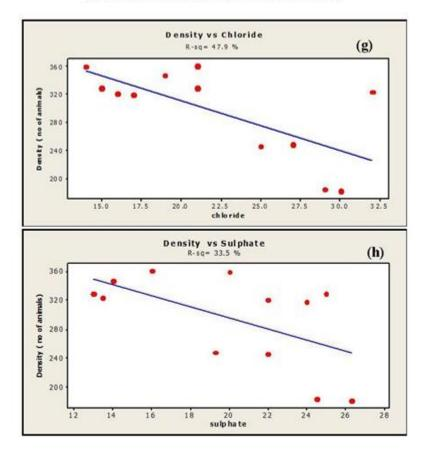


Fig. 6. Relationship of gastropod density with (d) Biological Oxygen Demand (e) Hardness and (f) Total Dissolved Solid



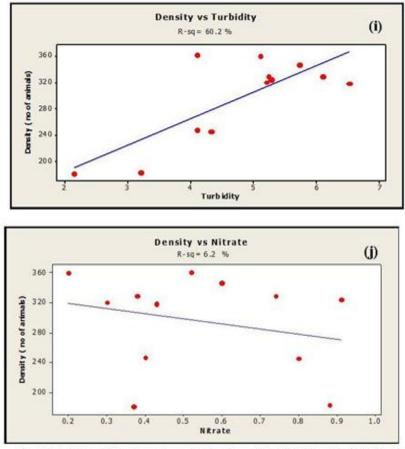


Fig.7. Relationship of gastropod density with (g) Chloride (h) Sulphate (i) Turbidity and (j) Nitrate.

5. CONCLUSION

The present study show detailed of physico-chemical characteristics and quality of water from Jayakwadi dam at Paithan, Aurangabad dist. (M.S) India. The summer, monsoon and winter seasons shows different seasonal fluctuations in various physico-chemical parameters. It can be concluded that physico-chemical parameters are important to determine the quality of aquatic environment.

In gastropods species population was highly dominant family in **Viviparidae** including two species in *Bellamya bengalensis* and *B.dissimilis*. Then second large dominant family **Thiridae** including three species was *Tarebia lineate*, *Melanoids tuberculata* and *Melania scabra*. Similarly family **Lymneidae** was observed including two species *Lymnaea acuminata* And *Lymnaea lineate* in third number dominant. The fourth dominant family **Planorbidae** including two specie was *Indoplanorbis exustus* and *Planorbis planorbis* and lastly fifth number dominant family **Physidae** including two species was *Physa acuta* and *Gyraulus convexiculus*.

6. AKNOWLEDGEMENT

Authors are thankful to UGC, New Delhi, for awarding the Rajiv Gandhi National Research Fellowship. And also thankful to Department of Zoology Dr. Babasaheb Ambedkar Marathwada University, Aurangabad (MS) India. For providing laboratory facilities to carried out present research work.

7. REFERENCES

- APHA, (1992). Standard methods for the examination of water and waste water. Amer. Public Health Assoc. Washington D.C. Approx. P. 1500.
- [2]. Aziz, M.A., and S.K. Raut (1996).Thermal effect on the life-cycle parameters of the medically important freshwater snail species Lymnaea (radix) luteola (Lamarck). Mem Inst Oswaldo, Rio de Janerio, . 91(1): 119-127.
- [3]. Begum, F., and S. Nazneen (1991). Systematic study of molluscan fauna of Layari River, Mesogastropoda (Suborder Taenioglossa). Bangladesh J. Zool., 19: 107-121.
- [4]. Begum, F., and S. Nazneen (1992a). Systematic study of Molluscan fauna of Layari river Part-I. Archaeogastropoda (Aspidobranchia) from the Estuarine Region. Pakistan J. Sci. Ind. Res., 35.no. 10.
- [5]. Begum, F., and S. Nazneen (1992b). Systemic study of Molluscan fauna of Layari River, Part 7: Bivalves (Paleoheterodonta). The Philippine J.Sci, 121 (1): 121-133.
- [6]. Bhatnagar Chahaya., Vinita Sharma, Karnika Jain and Nidhi Gill (2007): Plankton and Itchyo-Fauna of Jhumri Dam, Udaipur, Rajasthan, NSL:236-238.
- [7]. Brown, D.S (1994). Freshwater Snails of Africa and Their Medical Importance, 2nd edition. Taylor and Francis, London.
- [8]. Brown, D.S. and T.K Kristensen (1989). A Field Guide to African Freshwater Snails, Southern African species. Danish Bilharzias is Laboratory Publication No. 383.
- [9]. Burdi, G. H., W. A. Baloch, F. Begum, A. N. Soomro, and M.Y. Khuhawar (2008). Ecological studies on freshwater Gastropods (Snails) of Indus River and its canals at Kotri barrage Sindh, Pakistan. Sindh Univ. Res. J. Sci. Ser. 40 (2): 37-40.
- [10]. Chatterjee, A., M. Jain, U.S. ROY and S.K. Mukhopadhyay (2008). Limno-chemical factors influencing the seasonal population density, secondary production, and calcium-totissue ratio in the freshwater limpet Septaria lineate

(Archaeogastropoda: Neritidae). Turk. J. Zool. 32: 245-252.

- [11]. Crail, T.D., R.A. Krebs, and D.T. Zanatta (2011). Unionid mussels from nearshore zones of Lake Erie. J. Great Lakes Res., 37: 199-202.
- [12]. Dillon, R. T. Jr. (2000). The Ecology of Freshwater Molluscs. Cambridge University Press, Cambridge, U.K. 509 pp.
- [13]. Dillon, R. T. Jr., A. R. Wethington, J. M. Rhett, and T. P. Smith (2002). Populations of the European freshwater Pulmonate Physa acuta are not reproductively isolated from American Physa heterostropha or Physa integra. Invert. Biol. 121(3): 226-234.
- [14]. Ingole,S.B., Pawale,R.G and Wavde,P.N(2009): Water quality studies on Majalgaon dam, Beed district,(M.S) J. Aqua, Biol.,Vol 24(1):71-76.
- [15]. Kadam ,M.S.,Pampatwar,D.V and Mali,R.P(2007): Seasonal variation in different physico-chemical characteristics in Masoli Reservoir of Parbhani district,(M.S),J.Aqua.Biolo.,Vol.22(1):110-112.
- [16]. Karadkhele,S.V.Lokhande ,M.V., Rathod,D.S., Shembekar,V.S and Patil,S.M(2008): Studies on physico-chemical characteristics of recreational water body in Nana Nani Park,Latur, (M.S.) J.Aqua. Biol.,Vol 23(1)55-58.
- [17]. Khabade,S.K., Mule, M.B.and Sathe,S.S(2002): Studies on physico-chemcal parameters of Iodhe water reservoir from Tasgaon Tehsil(M.S): Indian J.Environent and Ecoplant.,6(2):301-304.
- [18]. Khan, M.D., and S. G. Dastagir (1972). On the Mollusca, Pelecypoda fauna of Pakistan. Agri. Res. Coun. Pakistan: 1-206.
- [19]. Korai A.L.(2008) Biodiversity in relation to Physico-chemical properties of Keenjhar Lake (District, Thatta), Sindh and Pakistan. Turkish Journal of fisheries and aquatic science 8:259-268.
- [20]. Lodge,D.M., K.M.Brown, and S.P. Klosiewski (1987). Distribution of freshwater snails: spatial scale and the relative importance of physicochemical and biotic factors. Am Malacol Bull; 5: 73-84.
- [21]. Mane A.M. and Pawar S.K(2007) Some physiochemical properties of of Manar river of Nanded district. Maharashtra J. Aquatic Biol. Vol.22(2):88-152.

- [22]. Mishra P.C. (1989) Effect of municipal waste water quality and ecology of Burla Lake near Hirakud dam reservoir. Poll. Res. Vol. 8(3):145-152.
- [23]. Muhammad-Bazani ismail,B.S., Sahibin Abd., Sujaul-Islam Mir and Tan C.C.(2007): Hydrobiological and water quality assement of Tasik Chini's Feeder, River, Pahang, Malaysia. Am-Euras. J. Agri. And Environment.Sci.,2(1):39-47.
- [24]. Muley D.V. and Patil I.M (2006) A study of water quality and fish diversity of Pauna River Maharashtra, J. Aqua Biol.Vol.21 (1):68-75.
- [25]. Narayana. Puttaiah,E.T. and Basavaraja, D. (2008):Water quality characteristics of anjanapura reservoir near Shikaripur, Dist. Shimoga, Karnataka, J. Aqua. Biol., Vol 23(1)2008:59-63.
- [26]. Nazneen, S., F.Begum, and N. Erum (1994). Seasonal abundance and feeding habit of Gastropoda of Hub River. Scientific Khyber. 7(1): 93-97.
- [27]. Pennak, R.W. (1953). Freshwater invertebrates of United States. New Yark:1-768.
- [28]. Reddy Vasumathiy, K., Laxmi Prasad,K., Swamy M. and Ravinder Reddy T,(2009):Physicochemical parameters of Pakhal Lake of Warangal district (A.P)India J.Aquatic.Biol.,Vol 24(1):77-80.
- [29]. Russell-Hunter, W.D., and A.G., Eversole (1976). Evidence for tissues degrowth in starved freshwater pulmonate snails (helisoms trivolvis) from carbon pollen nitrogen analys. Comp. Biocam. Phys. A. (54): 447-453.
- [30]. Sakhare V.B and Joshi P.K (2002) Ecology of Palas-Nilegon reservoir in Osmanabad district, Maharashtra. J of Aquatic Biologist,18 (2):17-22.
- [31]. Salve S.B and Hiware C.J.(2006) Study of Physico-chemical Nature of Wanparakalpa Reservoir, Nagapur, Near Parli-Vaijinath Dist. Beed, Maharashtra region. National Journal of Life science,3(3)□327-331).
- [32]. Smith, D.G. (2001). Pennak's Freshwater Invertebrates of the United States, 4th Edition. John Wiley and sons, New York:327-400.
- [33]. Solanki, V.R(2006): Ecological studies on Bellal and Pandu Lakes of Bodhan (A.P),India.

Ph.D.Thesis submitted, Osmania University Hyderabad.

- [34]. Strong, E. E., O. Gargominy, W. F. Ponder, and P. Bouchet (2008). Global diversity of gastropods (Gastropoda; Mollusca)in freshwater. Hydrobiologia 595 (1): 149-166.
- [35]. Subba-Rao, N. V. (1989). Freshwater Molluscs of India. In: Roa K.S. (Ed.). Recent Advances in Freshwater Biology. New Delhi. Animal Publication, 2: 187-202.
- [36]. Supian, Z., and A. M. Ikhwanuddin (2002). Population dynamics of freshwater molluscs (Gastropod: Melanoids tuberculata) in Crocker Range Park, Sabah. ASEAN Review of Biodiversity and Environmental Conservation (ARBEC).
- [37]. Surve D.R: (2005) Correlation coefficient of some Physico-chemical characteristics of Baral dam water, District Nanded (M.S) India poll. Res. 24(3):653-656.
- [38]. Yeole, S.M. and Patil G.P (2005):Physicochemical studies of Yedshi Lake in relation to water pollution, J.Aqua.Biol.Vol.20 (1):41-44.